For Research Use Only

NEIL1 Recombinant antibody, PBS Only

Catalog Number:83376-7-PBS



Basic Information

Catalog Number:

GenBank Accession Number:

Purification Method:

83376-7-PBS

GeneID (NCBI):

Protein A purfication

Size:

CloneNo.: 240322G10

100ug, Concentration: 1 mg/ml by Nanodrop:

UNIPROT ID:

BC010876

Q96FI4 Full Name:

Rabbit Isotype:

nei endonuclease VIII-like 1 (E. coli)

IgG Immunogen Catalog Number:

Calculated MW: 390 aa, 44 kDa

AG2793

Observed MW:

40-45 kDa

Applications

Tested Applications:

WB, ELISA

Species Specificity:

human

Background Information

NEIL1, also named as NEH1 and FPG1, belongs to the FPG family. It is involved in base excision repair of DNA damaged by oxidation or by mutagenic agents. NEIL1 acts as DNA glycosylase that recognizes and removes damaged bases. It has a preference for oxidized pyrimidines, such as thymine glycol, formamidopyrimidine (Fapy) and 5-hydroxyuracil. NEIL1 has marginal activity towards 8-oxoguanine. It has AP (apurinic/apyrimidinic) lyase activity and introduces nicks in the DNA strand. It cleaves the DNA backbone by beta-delta elimination to generate a single-strand break at the site of the removed base with both 3'- and 5'-phosphates. NEIL1 has DNA glycosylase/lyase activity towards mismatched uracil and thymine, in particular in U:C and T:C mismatches. The increased BER activity of NEILs may represent an adaptive response against ROS-induced DNA damage resulting from aniline exposure, and could be an important mechanism for the removal of oxidative DNA lesions. (PMID:21145906)


Storage

Storage:


Store at -80°C. Storage Buffer:

PBS Only

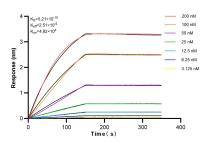
Selected Validation Data



Various lysates were subjected to SDS PAGE followed by western blot with 83376-7-RR (NEIL1 antibody) at dilution of 1:1000 incubated at room temperature for 1.5 hours. This data was developed using the same antibody clone with 83376-7-PBS in a different storage buffer formulation.



1x10^6 HEK-293 cells were intracellularly stained with 0.25 ug NEIL1 Recombinant antibody (83376-7-RR, Clone:240322G10) and Coralite® 488-Conjugated Goat Anti-Rabbit 1gG(H+L) (SA00013-2)(red), or 0.25 ug Rabbit 1gG Isotype Control Recombinant Antibody (98136-1-RR, Clone: 240953C9) (blue). Cells were fixed and permeabilized with Transcription Factor Staining Buffer Kit (PF00011). This data was developed using the same antibody clone with 83376-7-PBS



Biolayer interferometry (BLI) kinetic assays of 83376-7-RR against Human NEIL1 were performed. The affinity constant is 0.521 nM.