For Research Use Only

PMS1 Recombinant antibody, PBS Only (Detector)

Catalog Number:83456-7-PBS



Basic Information

Catalog Number: 83456-7-PBS

GenBank Accession Number:

BC096331

GeneID (NCBI): 100ug, Concentration: 1 mg/ml by

UNIPROT ID:

P54277 Rabbit Full Name:

Isotype: PMS1 postmeiotic segregation increased 1 (S. cerevisiae) IgG

Immunogen Catalog Number:

AG28132

Nanodrop:

Purification Method:

Protein A purification

CloneNo.: 240408B6

Applications

Tested Applications:

Sandwich ELISA, Indirect ELISA, Sample test

Species Specificity:

Product Information

83456-7-PBS targets PMS1 as part of a matched antibody pair:

MP00457-4: 83456-8-PBS capture and 83456-7-PBS detection (validated in Sandwich ELISA)


Unconjugated rabbit recombinant monoclonal antibody in PBS only (BSA and azide free) storage buffer at a concentration of 1 mg/mL, ready for conjugation. Created using Proteintech's proprietary in-house recombinant technology. Recombinant production enables unrivalled batch-to-batch consistency, easy scale-up, and future security of supply.

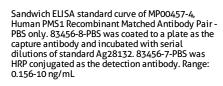
This conjugation ready format makes antibodies ideal for use in many applications including: ELISAs, multiplex assays requiring matched pairs, mass cytometry, and multiplex imaging applications. Antibody use should be optimized by the end user for each application and assay.


Storage

Storage: Store at -80°C. Storage Buffer: PBS Only

Selected Validation Data







Jurkat cell lysate was measured. The human PMS1 concentration of detected samples was determined to be 6.03 ng/mL (based on a 1.0 mg/mL extract load).