For Research Use Only

## MRPL40 Recombinant antibody, PBS Only

Catalog Number:83515-4-PBS



**Basic Information** 

Catalog Number:

GenBank Accession Number:

**Purification Method:** 

83515-4-PBS

GeneID (NCBI):

Protein A purfication

BC009707

CloneNo.:

240506A9

100ug, Concentration: 1 mg/ml by

Nanodrop:

**UNIPROT ID:** 

Q9NQ50 Full Name:

Rabbit Isotype:

mitochondrial ribosomal protein L40

IgG Immunogen Catalog Number:

Calculated MW: 206 aa, 24 kDa

AG10341

Observed MW:

18-24 kDa

**Applications** 

**Tested Applications:** 

WB, IHC, IF/ICC, ELISA

Species Specificity:

human

## **Background Information**

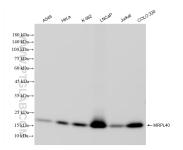
MRPL40, also known as NLVCF and URIM, belongs to the mitochondrion-specific ribosomal protein mL40 family. MRPL40 encodes the mitochondrial ribosomal protein L40 for the larger 39S subunit of mitochondrial ribosomes. MRPL40 is widely expressed in human organs and tissues, including the heart, brain, placenta, lung, liver, skeletal muscle, kidney, pancreas, spleen, thymus, prostate, ovary, small intestine, colon, peripheral blood lymphocyte (PBL), development (PMID: 36891938).

Storage

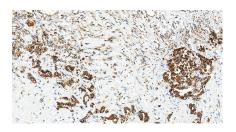
Store at -80°C. Storage Buffer:

PBS Only

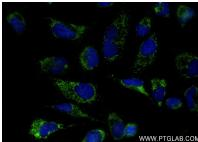
## **Selected Validation Data**



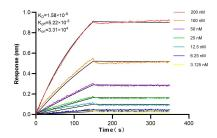
Various lysates were subjected to SDS PAGE followed by western blot with 83515-4-RR (MRPL40 antibody) at dilution of 1:10000 incubated at room temperature for 1.5 hours. This data was developed using the same antibody clone with 83515-4-PBS in a different storage buffer formulation.



Immunohistochemical analysis of paraffinembedded human intrahepatic cholangiocarcinoma tissue slide using 83515-4-RR (MRPL40 antibody) at dilution of 1:200 (under 20x lens). Heat mediated antigen retrieval with Tris-EDTA buffer (pH 9.0). This data was developed using the same antibody clone with 83515-4-PBS in a different storage buffer formulation.



Immunofluorescent analysis of (4% PFA) fixed HeLa cells using MRPL40 antibody (83515-4-RR, Clone: 240506A9) at dilution of 1:400 and CoraLite® 488-Conjugated AffiniPure Goat Anti-Rabbit 1gG(H+L) (SA00013-2). This data was developed using the same antibody clone with 83515-4-PBS in a different storage buffer formulation.



Biolayer interferometry (BLI) kinetic assays of 83515-4-RR against Human MRPL40 were performed. The affinity constant is 1.56 nM.