For Research Use Only

MRPL40 Recombinant antibody

Catalog Number:83515-4-RR



Basic Information

Catalog Number: GenBank Accession Number:

83515-4-RR BC009707 Protein A purfication

GeneID (NCBI): Size: CloneNo.: 100ul , Concentration: 1000 ug/ml by $\,64976$ 240506A9

18-24 kDa

Nanodrop: **UNIPROT ID:** Recommended Dilutions: Q9NQ50 WB 1:5000-1:50000 Rabbit IHC 1:50-1:500 Full Name: mitochondrial ribosomal protein L40 IF/ICC 1:200-1:800 Isotype:

IgG Calculated MW: Immunogen Catalog Number: 206 aa, 24 kDa AG10341 Observed MW:

Applications

Tested Applications: WB, IHC, IF/ICC, ELISA Species Specificity:

human

Note-IHC: suggested antigen retrieval with TE buffer pH 9.0; (*) Alternatively, antigen retrieval may be performed with citrate

buffer pH 6.0

Positive Controls:

WB: A549 cells, HeLa cells, K-562 cells, LNCaP cells,

Purification Method:

Jurkat cells, COLO 320 cells

IHC: human intrahepatic cholangiocarcinoma tissue,

IF/ICC: HeLa cells,

Background Information

MRPL40, also known as NLVCF and URIM, belongs to the mitochondrion-specific ribosomal protein mL40 family. MRPL40 encodes the mitochondrial ribosomal protein L40 for the larger 39S subunit of mitochondrial ribosomes. MRPL40 is widely expressed in human organs and tissues, including the heart, brain, placenta, lung, liver, skeletal muscle, kidney, pancreas, spleen, thymus, prostate, ovary, small intestine, colon, peripheral blood lymphocyte (PBL), and testis. MRPL40 is also expressed in human fetuses and mouse embryos, suggesting its important role in fetal development (PMID: 36891938).

Storage

Store at -20°C. Stable for one year after shipment.

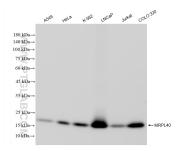
Storage Buffer:

PBS with 0.02% sodium azide and 50% glycerol pH 7.3.

Aliquoting is unnecessary for -20°C storage

*** 20ul sizes contain 0.1% BSA

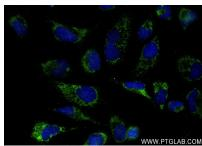
Selected Validation Data



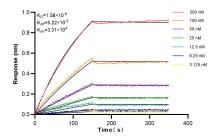
Various lysates were subjected to SDS PAGE followed by western blot with 83515-4-RR (MRPL40 antibody) at dilution of 1:10000 incubated at room temperature for 1.5 hours.



Immunohistochemical analysis of paraffinembedded human intrahepatic cholangiocarcinoma tissue slide using 83515-4-RR (MRPL40 antibody) at dilution of 1:200 (under 20x lens). Heat mediated antigen retrieval with Tris-EDTA buffer (pH 9.0).



Immunofluorescent analysis of (4% PFA) fixed HeLa cells using MRPL40 antibody (83515-4-RR, Clone: 240506A9) at dilution of 1:400 and CoraLite®488-Conjugated Affini Pure Goat Anti-Rabbit IgG(H+L) (SA00013-2).



Biolayer interferometry (BLI) kinetic assays of 83515-4-RR against Human MRPL40 were performed. The affinity constant is 1.56 nM.