For Research Use Only

MYO1G Recombinant antibody, PBS Only (Detector)



Catalog Number:83556-1-PBS

Basic Information

Catalog Number: GenBank Accession Number:

83556-1-PBS BC113544 GeneID (NCBI):

100ug, Concentration: 1 mg/ml by 64005

Nanodrop: **UNIPROT ID:** BOI1T2 Rabbit Full Name: Isotype: myosin IG IgG Calculated MW: Immunogen Catalog Number: 1018 aa, 116 kDa

AG22698

Purification Method: Protein A purification

CloneNo.: 240503B3

Applications

Tested Applications:

Indirect ELISA, Cytometric bead array

Species Specificity:

Product Information

83556-1-PBS targets MYO1G as part of a matched antibody pair:

MP00541-1: 83556-3-PBS capture and 83556-1-PBS detection (validated in Cytometric bead array)

MP00541-2: 83556-2-PBS capture and 83556-1-PBS detection (validated in Cytometric bead array)

MP00541-3: 83556-4-PBS capture and 83556-1-PBS detection (validated in Cytometric bead array)

Unconjugated rabbit recombinant monoclonal antibody in PBS only (BSA and azide free) storage buffer at a concentration of 1 mg/mL, ready for conjugation. Created using Proteintech's proprietary in-house recombinant technology. Recombinant production enables unrivalled batch-to-batch consistency, easy scale-up, and future

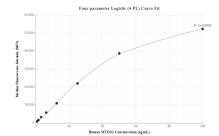
This conjugation ready format makes antibodies ideal for use in many applications including: ELISAs, multiplex assays requiring matched pairs, mass cytometry, and multiplex imaging applications. Antibody use should be optimized by the end user for each application and assay.

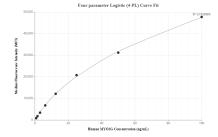
Storage


Storage: Store at -80°C. Storage Buffer: PBS Only

in USA), or 1(312) 455-8498 (outside USA)

Selected Validation Data







Cytometric bead array standard curve of MP00541-1, MY01G Recombinant Matched Antibody Pair, PBS Only. Capture antibody: 83556-3-PBS. Detection antibody: 83556-1-PBS. Standard: Ag22698. Range: 0.78-100 ng/mL

Cytometric bead array standard curve of MP00541-2, MY01G Recombinant Matched Antibody Pair, PBS Only. Capture antibody: 83556-2-PBS. Detection antibody: 83556-1-PBS. Standard: Ag22698. Range: 0.78-100 ng/mL.

Cytometric bead array standard curve of MP00541-3, MYO 1G Recombinant Matched Antibody Pair, PBS Only. Capture antibody: 83556-4-PBS. Detection antibody: 83556-1-PBS. Standard: Ag22698. Range: 0.78-100 ng/mL