For Research Use Only

POMP Recombinant antibody, PBS Only

Catalog Number:83607-6-PBS Featured Product



Basic Information

Catalog Number:

GenBank Accession Number:

Purification Method:

83607-6-PBS

GeneID (NCBI):

Protein A purfication

Size:

100ug, Concentration: 1 mg/ml by 51371 CloneNo.: 240563D7

Nanodrop;

UNIPROT ID:

Source: Rabbit

Q9Y244 Full Name:

Isotype:

proteasome maturation protein

IgG

Calculated MW:

Immunogen Catalog Number:

AG6987

Observed MW:

16 kDa

16 kDa

Applications

Tested Applications:

WB, ELISA

Species Specificity:

human, rat

Background Information

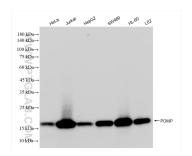
Proteasome maturation protein(POMP), is an essential factor of mammalian proteasome biogenesis. It facilitates the main steps in 20S core complex formation at the ER to coordinate the assembly process and to provide cells with freshly formed proteasomes at their site of function. A single nucleotide deletion in this gene causes an autosomal $recessive\ skin\ disorder, keratosis\ linear is\ with\ ichthyosis\ congenita\ and\ sclerosing\ keratoderma\ (KLICK)\ syndrome.$

Storage

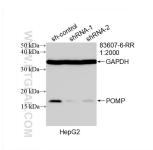
Storage: Store at -80°C. Storage Buffer:

PBS Only

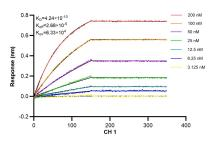
Selected Validation Data



Various lysates were subjected to SDS PAGE followed by western blot with 83607-6-RR (POMP antibody) at dilution of 1:10000 incubated at room temperature for 1.5 hours. This data was developed using the same antibody clone with 83607-6-PBS in a different storage buffer formulation.



WB result of POMP antibody (83607-6-RR; 1:2000; incubated at room temperature for 1.5 hours) with sh-Control and sh-POMP transfected HepG2 cells. This data was developed using the same antibody clone with 83607-6-PBS in a different storage buffer formulation.



Biolayer interferometry (BLI) kinetic assays of 83607-6-RR against Human POMP were performed. The affinity constant is 0.424 nM.