For Research Use Only

Alpha-1-microglobulin Recombinant antibody, PBS Only (Capture)

Catalog Number:83678-2-PBS



Basic Information

Catalog Number:

GenBank Accession Number:

Purification Method:

83678-2-PBS

NM_001633.4 GeneID (NCBI): Protein A purification

Size.

Source:

IgG

defield (NCI

CloneNo.: 240751G12

100ug, Concentration: 1 mg/ml by Nanodrop:

UNIPROT ID:

P02760 Full Name:

Rabbit Isotype:

alpha-1-microglobulin/bikunin

precursor

Calculated MW:

39kDa

Applications

Tested Applications:

Cytometric bead array, Sandwich ELISA, Indirect ELISA,

Sample test

Species Specificity:

human

Product Information

83678-2-PBS targets Alpha-1-microglobulin as part of a matched antibody pair:

MP00658-1: 83678-2-PBS capture and 83678-1-PBS detection (validated in Cytometric bead array)

MP00658-2: 83678-2-PBS capture and 83678-4-PBS detection (validated in Sandwich ELISA)


Unconjugated rabbit recombinant monoclonal antibody in PBS only (BSA and azide free) storage buffer at a concentration of 1 mg/mL, ready for conjugation. Created using Proteintech's proprietary in-house recombinant technology. Recombinant production enables unrivalled batch-to-batch consistency, easy scale-up, and future security of supply.

This conjugation ready format makes antibodies ideal for use in many applications including: ELISAs, multiplex assays requiring matched pairs, mass cytometry, and multiplex imaging applications. Antibody use should be optimized by the end user for each application and assay.

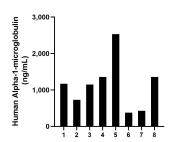
Storage

Storage: Store at -80°C. Storage Buffer: PBS Only

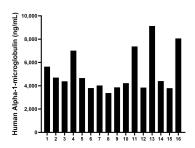
Selected Validation Data




Sandwich ELISA standard curve of MP00658-2, Human Alpha-1-microglobulin Recombinant Matched Antibody Pair - PBS only. 83678-2-PBS was coated to a plate as the capture antibody and incubated with serial dilutions of standard Eg1127. 83678-4-PBS was HRP conjugated as the detection antibody. Range: 0.31-20 ng/mL



Urine of eight individual healthy human donors was measured. The Alpha-1-microglobulin concentration of detected samples was determined to be 1,137.8 ng/mL with a range of 377.6 - 2,533.2 ng/mL



Serum of sixteen individual healthy human donors was measured. The Alpha-1-microglobulin concentration of detected samples was determined to be 5,141.28 ng/mL with a range of 3,368.97 - 9,130.33 ng/mL



Cytometric bead array standard curve of MP00658-1, Alpha-1-microglobulin Recombinant Matched Antibody Pair, PBS Only. Capture antibody: 83678-2-PBS. Detection antibody: 83678-1-PBS. Standard: Eg1127. Range: 0.156-20 ng/mL