For Research Use Only

TFPI Recombinant antibody, PBS Only (Capture)

Catalog Number:83838-1-PBS



Purification Method:

CloneNo.:

240977C12

Protein A purification

Basic Information

Catalog Number:

83838-1-PBS

Size:

100ug, Concentration: 1 mg/ml by

Nanodrop; Source: Rabbit

Isotype: tissue factor pathway inhibitor
IgG (lipoprotein-associated coagulation

inhibitor)
Calculated MW:

35 kDa

NM 006287.6

GeneID (NCBI):

UNIPROT ID: P10646-1

Full Name:

7035

GenBank Accession Number:

Applications

Tested Applications:

Cytometric bead array, Indirect ELISA

Species Specificity:

human

Product Information

83838-1-PBS targets TFPI as part of a matched antibody pair:

MP00812-1: 83838-1-PBS capture and 83838-3-PBS detection (validated in Cytometric bead array)

MP00812-2: 83838-1-PBS capture and 83838-2-PBS detection (validated in Cytometric bead array)

MP00812-3: 83838-1-PBS capture and 83838-4-PBS detection (validated in Cytometric bead array)

Unconjugated rabbit recombinant monoclonal antibody in PBS only (BSA and azide free) storage buffer at a concentration of 1 mg/mL, ready for conjugation. Created using Proteintech's proprietary in-house recombinant technology. Recombinant production enables unrivalled batch-to-batch consistency, easy scale-up, and future security of supply.

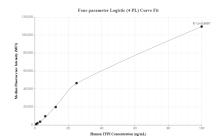
This conjugation ready format makes antibodies ideal for use in many applications including: ELISAs, multiplex assays requiring matched pairs, mass cytometry, and multiplex imaging applications. Antibody use should be optimized by the end user for each application and assay.

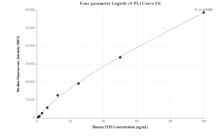
Storage


Storage: Store at -80°C. Storage Buffer:

PBS Only

Selected Validation Data







Cytometric bead array standard curve of MP00812-1, TFPI Recombinant Matched Antibody Pair, PBS Only. Capture antibody: 83838-1-PBS. Detection antibody: 83838-3-PBS. Standard: Eg0855. Range: 0.781-100 ng/mL.

Cytometric bead array standard curve of MP00812-2, TFPI Recombinant Matched Antibody Pair, PBS Only. Capture antibody: 83838-1-PBS. Detection antibody: 83838-2-PBS. Standard: Eg0855. Range: 0.781-100 ng/mL

Cytometric bead array standard curve of MP00812-3, TFPI Recombinant Matched Antibody Pair, PBS Only. Capture antibody: 83838-1-PBS. Detection antibody: 83838-4-PBS. Standard: Eg0855. Range: 0.781-100 ng/mL