For Research Use Only

FOXN2 Recombinant antibody, PBS Only (Detector)



Purification Method:

CloneNo.: 240896H4

Protein A purification

Catalog Number:83899-4-PBS

Basic Information

Catalog Number: GenBank Accession Number:

83899-4-PBS

GeneID (NCBI): Size:

100ug, Concentration: 1 mg/ml by 3344 Nanodrop; **UNIPROT ID:** Source P32314 Rabbit Full Name: Isotype forkhead box N2 IgG Calculated MW:

Immunogen Catalog Number: 47 kDa

AG5126

Applications Tested Applications:

Cytometric bead array, Indirect ELISA

Species Specificity:

human

Product Information

83899-4-PBS targets FOXN2 as part of a matched antibody pair:

MP00842-1: 83899-1-PBS capture and 83899-4-PBS detection (validated in Cytometric bead array)

MP00842-2: 83899-3-PBS capture and 83899-4-PBS detection (validated in Cytometric bead array)

MP00842-3: 83899-2-PBS capture and 83899-4-PBS detection (validated in Cytometric bead array)


Unconjugated rabbit recombinant monoclonal antibody in PBS only (BSA and azide free) storage buffer at a $concentration of 1\,mg/mL, ready for conjugation. Created using Proteintech's proprietary in-house recombinant$ technology. Recombinant production enables unrivalled batch-to-batch consistency, easy scale-up, and future

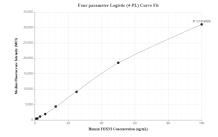
This conjugation ready format makes antibodies ideal for use in many applications including: ELISAs, multiplex assays requiring matched pairs, mass cytometry, and multiplex imaging applications. Antibody use should be optimized by the end user for each application and assay.


Storage

Storage: Store at -80°C. Storage Buffer: PBS Only

Selected Validation Data







Cytometric bead array standard curve of MP00842-1, FOXN2 Recombinant Matched Antibody Pair, PBS Only. Capture antibody: 83899-1-PBS. Detection antibody: 83899-4-PBS. Standard: Ag5126. Range: 0.781-100 ng/mL.

Cytometric bead array standard curve of MP00842-2, FOXN2 Recombinant Matched Antibody Pair, PBS Only. Capture antibody: 83899-3-PBS. Detection antibody: 83899-4-PBS. Standard: Ag5126. Range: 0.781-100 ng/mL

Cytometric bead array standard curve of MP00842-3, FOXN2 Recombinant Matched Antibody Pair, PBS Only. Capture antibody: 83899-2-PBS. Detection antibody: 83899-4-PBS. Standard: Ag5126. Range: 1.563-100 ng/mL.