For Research Use Only

## LTBP4 Recombinant antibody, PBS Only (Capture/Detector)

Catalog Number:83948-1-PBS



**Purification Method:** 

Protein A purification

CloneNo.:

241056A7

**Basic Information** 

Catalog Number: GenBank Accession Number:

83948-1-PBS NM\_001042544

ze: GenelD (NCBI):

100ug , Concentration: 1 mg/ml by8425Nanodrop;UNIPROT ID:Source:Q8N2S1RabbitFull Name:

latent transforming growth factor beta

IgG binding protein 4
Immunogen Catalog Number: Calculated MW:
AG34270 173 kDa

**Applications** 

**Tested Applications:** 

Cytometric bead array, Indirect ELISA

Species Specificity:

human

**Product Information** 

83948-1-PBS targets LTBP4 as part of a matched antibody pair:

MP00912-2: 83948-1-PBS capture and 83948-3-PBS detection (validated in Cytometric bead array)

MP00912-3: 83948-4-PBS capture and 83948-1-PBS detection (validated in Cytometric bead array)

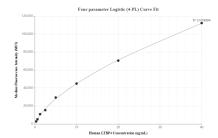
Unconjugated rabbit recombinant monoclonal antibody in PBS only (BSA and azide free) storage buffer at a concentration of 1 mg/mL, ready for conjugation. Created using Proteintech's proprietary in-house recombinant technology. Recombinant production enables unrivalled batch-to-batch consistency, easy scale-up, and future security of supply.

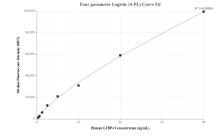
This conjugation ready format makes antibodies ideal for use in many applications including: ELISAs, multiplex assays requiring matched pairs, mass cytometry, and multiplex imaging applications. Antibody use should be optimized by the end user for each application and assay.

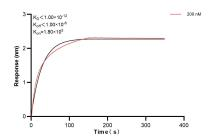
Storage

Storage: Store at -80°C. Storage Buffer: PBS Only

## **Selected Validation Data**







Cytometric bead array standard curve of MP00912-2, LTBP4 Recombinant Matched Antibody Pair, PBS Only. Capture antibody: 83948-1-PBS. Detection antibody: 83948-3-PBS. Standard: Ag34270. Range: 0.313-40 ng/mL

Cytometric bead array standard curve of MP00912-3, LTBP4 Recombinant Matched Antibody Pair, PBS Only. Capture antibody: 83948-4-PBS. Detection antibody: 83948-1-PBS. Standard: Ag34270. Range: 0.313-40 ng/mL

Biolayer interferometry (BLI) kinetic assay of 83948-1-PBS against Human LTBP4 was performed. The affinity constant is below 1 pM.