For Research Use Only

PNMT Recombinant antibody, PBS Only (Capture)

Catalog Number:83979-2-PBS



Purification Method:

Protein A purification

CloneNo.:

241111E10

Basic Information

Catalog Number: GenBank Accession Number:

83979-2-PBS BC037246 GeneID (NCBI): Size:

100ug, Concentration: 1 mg/ml by

Nanodrop: **UNIPROT ID:** P11086 Rabbit Full Name:

Isotype: phenylethanolamine Nmethyltransferase IgG Immunogen Catalog Number: Calculated MW: AG4098 282 aa. 31 kDa

Applications

Tested Applications:

Cytometric bead array, Indirect ELISA

Species Specificity:

Product Information

83979-2-PBS targets PNMT as part of a matched antibody pair:

MP00874-1: 83979-2-PBS capture and 83979-3-PBS detection (validated in Cytometric bead array)

MP00874-2: 83979-2-PBS capture and 83979-1-PBS detection (validated in Cytometric bead array)

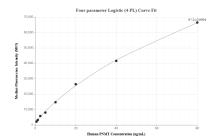
Unconjugated rabbit recombinant monoclonal antibody in PBS only (BSA and azide free) storage buffer at a $concentration of 1\,mg/mL, ready for conjugation. Created using Proteintech's proprietary in-house recombinant$ technology. Recombinant production enables unrivalled batch-to-batch consistency, easy scale-up, and future security of supply.

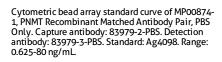
This conjugation ready format makes antibodies ideal for use in many applications including: ELISAs, multiplex assays requiring matched pairs, mass cytometry, and multiplex imaging applications. Antibody use should be optimized by the end user for each application and assay.

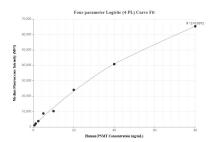
Storage

Storage: Store at -80°C. Storage Buffer: PBS Only

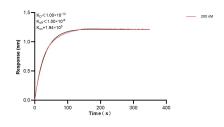
Selected Validation Data







Cytometric bead array standard curve of MP00874-2, PMMT Recombinant Matched Antibody Pair, PBS Only. Capture antibody: 83979-2-PBS. Detection antibody: 83979-1-PBS. Standard: Ag4098. Range: 0.625-80 ng/mL



Biolayer interferometry (BLI) kinetic assay of 83979-2-PBS against Human PNMT was performed. The affinity constant is below 1 pM.