For Research Use Only

Mouse CD98/SLC3A2 Recombinant antibody, PBS Only (Capture)

Catalog Number:84040-2-PBS



Purification Method:

Protein A purification

CloneNo.:

241247B1

Basic Information

Catalog Number: GenBank Accession Number:

84040-2-PBS NM_008577.4

GeneID (NCBI): 100ug, Concentration: 1 mg/ml by 17254

Nanodrop: **UNIPROT ID:** Source: P10852-1 Rabbit Full Name:

Isotype: solute carrier family 3 (activators of dibasic and neutral amino acid IgG

transport), member 2 Immunogen Catalog Number: Calculated MW: EG1374

58 kDa

Applications

Tested Applications:

Cytometric bead array, Sandwich ELISA, Indirect ELISA,

Sample test

Species Specificity:

mouse

Product Information

84040-2-PBS targets CD98/SLC3A2 as part of a matched antibody pair:

MP00969-1: 84040-2-PBS capture and 84040-4-PBS detection (validated in Cytometric bead array, Sandwich ELISA)

Unconjugated rabbit recombinant monoclonal antibody in PBS only (BSA and azide free) storage buffer at a concentration of 1 mg/mL, ready for conjugation. Created using Proteintech's proprietary in-house recombinant technology. Recombinant production enables unrivalled batch-to-batch consistency, easy scale-up, and future security of supply.


This conjugation ready format makes antibodies ideal for use in many applications including: ELISAs, multiplex assays requiring matched pairs, mass cytometry, and multiplex imaging applications. Antibody use should be optimized by the end user for each application and assay.

Storage

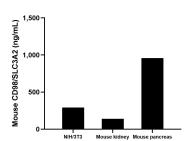
Store at -80°C. Storage Buffer:

PBS only, pH7.3

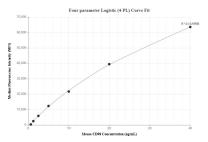
Selected Validation Data



Sandwich ELISA standard curve of MP00969-1, Mouse CD98/SLC3A2 Recombinant Matched Antibody Pair - PBS only. 84040-2-PBS was coated to a plate as the capture antibody and incubated with serial dilutions of standard Eg1374. 84040-4-PBS was HRP conjugated as the detection antibody. Range: 78.1-5000 pg/mL.



The mean CD98/SLC3A2 concentration was determined to be 291.1 ng/mL in NIH/3T3 cell extract based on a 4.0 mg/mL extract load, 140.2 ng/mL in mouse kidney tissue extract based on a 3.1 mg/mL extract load and 958.6 ng/mL in mouse pancreas tissue extract based on a 2.3 mg/mL extract load.



Cytometric bead array standard curve of MP00969-1, MOUSE CD98/SLC3A2 Recombinant Matched Antibody Pair, PBS Only. Capture antibody: 84040-2-PBS. Detection antibody: 84040-4-PBS. Standard: Eg1374. Range: 0.625-40 ng/mL