For Research Use Only

## INSR/CD220 Recombinant antibody, PBS Only (Capture/Detector)

Catalog Number:84467-1-PBS




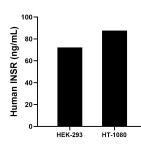
Basic Information	Catalog Number: 84467-1-PBS	GenBank Accession Number: BC117172	Purification Method: Protein A purification
	Size: 100ug , Concentration: 1 mg/ml by Nanodrop; Source: Rabbit Isotype: IgG	GeneID (NCBI):CloneNo.:3643241687H5UNIPROT ID:P06213Full Name:INSR	
Species Specificity: human			
Product Information	84467-1-PBS targets INSR/CD220 as	part of a matched antibody pair:	
	MP01349-1: 84467-2-PBS capture and 84467-1-PBS detection (validated in Cytometric bead array)		
	MP01349-2: 84467-1-PBS capture and 84467-2-PBS detection (validated in Sandwich ELISA)		
	Unconjugated rabbit recombinant monoclonal antibody in PBS only (BSA and azide free) storage buffer at a concentration of 1 mg/mL, ready for conjugation. Created using Proteintech's proprietary in-house recombinant technology. Recombinant production enables unrivalled batch-to-batch consistency, easy scale-up, and future security of supply.		
	This conjugation ready format makes antibodies ideal for use in many applications including: ELISAs, multiplex assays requiring matched pairs, mass cytometry, and multiplex imaging applications. Antibody use should be optimized by the end user for each application and assay.		
Storage	Storage: Store at -80°C. Storage Buffer: PBS only, pH7.3		

For technical support and original validation data for this product please contact:T: 1 (888) 4PTGLAB (1-888-478-4522) (toll free<br/>in USA), or 1(312) 455-8498 (outside USA)E: proteintech@ptglab.comW: ptglab.comW: ptglab.com

This product is exclusively available under Proteintech Group brand and is not available to purchase from any other manufacturer.


## Selected Validation Data





Sandwich ELISA standard curve of MP01349-2, Human INSR Recombinant Matched Antibody Pair -PBS only. 84467-1-PBS was coated to a plate as the capture antibody and incubated with serial dilutions of standard RP00007. 84467-2-PBS was HRP conjugated as the detection antibody. Range: 1.56-100 ng/mL

The mean INSR concentration was determined to be 72.33 ng/mL in HEK-293 cell extract based on a 1.50 mg/mL extract load and 87.72 ng/mL in HT-1080 cell extract based on a 2.50 mg/mL extract load.



Cytometric bead array standard curve of MP01349-1, INSR Recombinant Matched Antibody Pair, PBS Only. Capture antibody: 84467-2-PBS. Detection antibody: 84467-1-PBS. Standard: RP00007. Range: 1.56-100 ng/mL