For Research Use Only

## PPM2C Recombinant antibody, PBS Only (Capture)

Catalog Number:84612-1-PBS



**Purification Method:** 

Protein A purification

CloneNo.:

242090A6

**Basic Information** 

Catalog Number: GenBank Accession Number:

84612-1-PBS BC047619

Size: GeneID (NCBI): 100ug, Concentration: 1 mg/ml by 54704

Nanodrop; UNIPROT ID:
Source: Q9P0J1
Rabbit Full Name:

Isotype: protein phosphatase 2C, magnesium-IgG dependent, catalytic subunit

Immunogen Catalog Number:Calculated MW:AG15453537 aa, 61 kDa

**Applications** 

**Tested Applications:** 

Cytometric bead array, Indirect ELISA

Species Specificity:

human

**Product Information** 

84612-1-PBS targets PPM2C as part of a matched antibody pair:

MP01450-1: 84612-1-PBS capture and 84612-2-PBS detection (validated in Cytometric bead array)

MP01450-2: 84612-1-PBS capture and 84612-3-PBS detection (validated in Cytometric bead array)


Unconjugated rabbit recombinant monoclonal antibody in PBS only (BSA and azide free) storage buffer at a concentration of 1 mg/mL, ready for conjugation. Created using Proteintech's proprietary in-house recombinant technology. Recombinant production enables unrivalled batch-to-batch consistency, easy scale-up, and future security of supply.

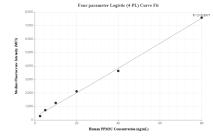
This conjugation ready format makes antibodies ideal for use in many applications including: ELISAs, multiplex assays requiring matched pairs, mass cytometry, and multiplex imaging applications. Antibody use should be optimized by the end user for each application and assay.

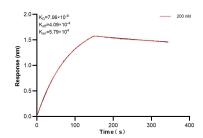
Storage

Storage: Store at -80°C. Storage Buffer: PBS Only

## **Selected Validation Data**







Cytometric bead array standard curve of MP01450-1, PPM2C Recombinant Matched Antibody Pair, PBS Only. Capture antibody: 84612-1-PBS. Detection antibody: 84612-2-PBS. Standard: Ag15453. Range: 1.25-80 ng/mL

Cytometric bead array standard curve of MP01450-2, PPM2C Recombinant Matched Antibody Pair, PBS Only. Capture antibody: 84612-1-PBS. Detection antibody: 84612-3-PBS. Standard: Ag15453. Range: 2.5-80 ng/mL

Biolayer interferometry (BLL) kinetic assay of 84612-1-PBS against Human PPM2C was performed. The affinity constant is 7.06 nM.