For Research Use Only

RAB21 Recombinant antibody, PBS Only proteintech® (Detector)

Catalog Number:84776-4-PBS


Basic Information	Catalog Number: 84776-4-PBS	GenBank Accession Number: NM_014999	Purification Method: Protein A purification
	Size: 100ug , Concentration: 1 mg/ml by	Genel D (NCBI): 23011	CloneNo.: 242117E9
	Nanodrop; Source: Rabbit Isotype: IgG Immunogen Catalog Number: AG35291	UNIPROT ID: Q9UL25 Full Name: RAB21, member RAS oncogene family	
		Applications	Tested Applications: Cytometric bead array, Sandwich EL Sample test
Species Specificity: human			
Product Information	84776-4-PBS targets RAB21 as part c	of a matched antibody pair:	
	MP01552-1: 84776-3-PBS capture and 84776-4-PBS detection (validated in Cytometric bead array, Sandwich ELISA)		
	Unconjugated rabbit recombinant monoclonal antibody in PBS only (BSA and azide free) storage buffer at a concentration of 1 mg/mL, ready for conjugation. Created using Proteintech's proprietary in-house recombinant technology. Recombinant production enables unrivalled batch-to-batch consistency, easy scale-up, and future security of supply.		
	This conjugation ready format makes antibodies ideal for use in many applications including: ELISAs, multiplex assays requiring matched pairs, mass cytometry, and multiplex imaging applications.Antibody use should be optimized by the end user for each application and assay.		
Storage	Storage: Store at -80°C. Storage Buffer: PBS Only		

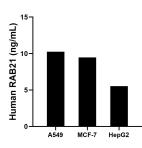
For technical support and original validation data for this product please contact: T: 1 (888) 4PTGLAB (1-888-478-4522) (toll free E: proteintech@ptglab.com in USA), or 1(312) 455-8498 (outside USA) W: ptglab.com

This product is exclusively available under Proteintech Group brand and is not available to purchase from any other manufacturer.

www.ptglab.com


Selected Validation Data





Sandwich ELISA standard curve of MP01552-1, Human RAB21 Recombinant Matched Antibody Pair - PBS only. 84776-3-PBS was coated to a plate as the capture antibody and incubated with serial dilutions of standard Ag35291. 84776-4-PBS was HRP conjugated as the detection antibody. Range: 39.1-2500 pg/mL

The mean RAB21 concentration was determined to be 10.3 ng/mL in A549 cell extract based on a 2.5 mg/mL extract load, 9.5 ng/mL in MCF-7 cell extract based on a 1.2 mg/mL extract load and 5.5 ng/mL in HepG2 cell extract based on a 2.3 mg/mL extract load.



Cytometric bead array standard curve of MP01552-1, RAB21 Recombinant Matched Antibody Pair, PBS Only. Capture antibody: 84776-3-PBS. Detection antibody: 84776-4-PBS. Standard: Ag35291. Range: 0.625-80 ng/mL