For Research Use Only

Mouse Fetuin A/AHSG Recombinant antibody, PBS Only (Detector)

Catalog Number:85085-2-PBS



Purification Method:

Protein A purification

CloneNo.:

242732E5

Basic Information

Catalog Number:

85085-2-PBS

GenBank Accession Number:

NM_013465.2 GeneID (NCBI):

Size: Genel D (N 100ug, Concentration: 1 mg/ml by 11625

Nanodrop; UNIPROT ID:
Source: P29699
Rabbit Full Name:

Isotype: alpha-2-HS-glycoprotein

IgG Calculated MW:

37 kDa

Applications

Tested Applications:

Cytometric bead array, Sandwich ELISA, Indirect ELISA,

Sample test

Species Specificity:

mouse

Product Information

85085-2-PBS targets Fetuin A/AHSG as part of a matched antibody pair:

MP01802-1: 85085-1-PBS capture and 85085-2-PBS detection (validated in Cytometric bead array, Sandwich ELISA)

Unconjugated rabbit recombinant monoclonal antibody in PBS only (BSA and azide free) storage buffer at a concentration of 1 mg/mL, ready for conjugation. Created using Proteintech's proprietary in-house recombinant technology. Recombinant production enables unrivalled batch-to-batch consistency, easy scale-up, and future security of supply.


This conjugation ready format makes antibodies ideal for use in many applications including: ELISAs, multiplex assays requiring matched pairs, mass cytometry, and multiplex imaging applications. Antibody use should be optimized by the end user for each application and assay.

Storage

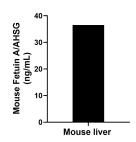
Storage: Store at -80°C. Storage Buffer:

PBS Only

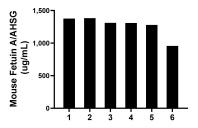
Selected Validation Data



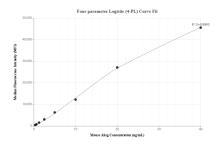
Sandwich ELISA standard curve of MP01802-1, Mouse Fetuin A/AHSG Recombinant Matched Antibody Pair - PBS only. 85085-1-PBS was coated to a plate as the capture antibody and incubated with serial dilutions of standard Eg3151. 85085-2-PBS was HRP conjugated as the detection antibody. Range: 39.1-2500 pg/mL



One mouse liver was cultured for 18 hours in RPMI 1640 supplemented with 10% fetal bovine serum, 50 μ M β -mercaptoethanol, 2 mM L-glutamine, and 100 μ g/mL of streptomycin sulfate. An aliquot of the cell culture supernatant was removed, assayed for mouse Fetuin A/AHSG and measured 36.5 ng/mL



Serum of six mice was measured. The Fetuin A/AHSG concentration of detected samples was determined to be 1,270.1 ug/mL with a range of 956.9 -1,383.5 ug/mL



Cytometric bead array standard curve of MP01802-1, MOUSE Ahsg Recombinant Matched Antibody Pair, PBS Only. Capture antibody: 85085-1-PBS. Detection antibody: 85085-2-PBS. Standard: Eg3151. Range: 0.313-40 ng/mL