For Research Use Only

OAT Recombinant antibody, PBS Only (Detector)

Catalog Number:85218-2-PBS



Purification Method:

CloneNo.:

242843D8

Protein A purification

Basic Information

Catalog Number:

85218-2-PBS BC000964

GeneID (NCBI):

100ug, Concentration: 1 mg/ml by Nanodrop: **UNIPROT ID:** P04181

Isotype: ornithine aminotransferase (gyrate

IgG atrophy)

Immunogen Catalog Number: Calculated MW: AG9981 48 kDa

> Observed MW: 48 kDa

Full Name:

GenBank Accession Number:

Applications

Tested Applications:

Rabbit

WB, Cytometric bead array, Indirect ELISA

Species Specificity: human, mouse, rat

Product Information

85218-2-PBS targets OAT as part of a matched antibody pair:

MP01910-2: 85218-3-PBS capture and 85218-2-PBS detection (validated in Cytometric bead array)

Unconjugated rabbit recombinant monoclonal antibody in PBS only (BSA and azide free) storage buffer at a concentration of 1 mg/mL, ready for conjugation. Created using Proteintech's proprietary in-house recombinant technology. Recombinant production enables unrivalled batch-to-batch consistency, easy scale-up, and future security of supply.

This conjugation ready format makes antibodies ideal for use in many applications including: ELISAs, multiplex assays requiring matched pairs, mass cytometry, and multiplex imaging applications. Antibody use should be optimized by the end user for each application and assay.

Storage


Storage: Store at -80°C. Storage Buffer: PBS Only

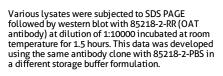
in USA), or 1(312) 455-8498 (outside USA)

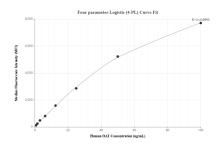
E: proteintech@ptglab.com W: ptglab.com

This product is exclusively available under Proteintech Group brand and is not available to purchase from any other manufacturer.

Selected Validation Data







Cytometric bead array standard curve of MP01910-2, OAT Recombinant Matched Antibody Pair, PBS Only. Capture antibody: 85218-3-PBS. Detection antibody: 85218-2-PBS. Standard: Ag9981. Range: 0.781-100 ng/mL.