For Research Use Only

RIOK3 Recombinant antibody, PBS Only

Catalog Number:85449-5-PBS



Basic Information

Catalog Number:

GenBank Accession Number:

Purification Method: Protein A purification

85449-5-PBS

GeneID (NCBI):

CloneNo.:

Size:

8780

100ug, Concentration: 1 mg/ml by Nanodrop;

Source: Rabbit 014730 Full Name:

UNIPROT ID:

Isotype:

RIO kinase 3 (yeast)

IgG Immunogen Catalog Number: Calculated MW: 516 aa, 60 kDa

AG4497

Observed MW: 60-65 kDa

Applications

Tested Applications:

WB, IF/ICC, Indirect ELISA

Species Specificity:

human

Storage


Storage:

Store at -80°C. Storage Buffer:

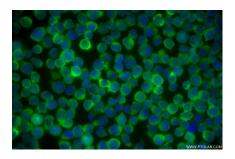
PBS only, pH7.3

242996A6

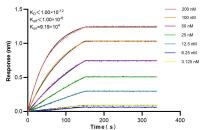
Selected Validation Data



Various lysates were subjected to SDS PAGE followed by western blot with 85449-5-RR (RIOK3 antibody) at dilution of 1:10000 incubated at room temperature for 1.5 hours. This data was developed using the same antibody clone with 85449-5-PBS in a different storage buffer formulation.



Immunofluorescent analysis of (4% PFA) fixed Jurkat cells using RIOK3 antibody (85449-5-RR, Clone: 242996A6) at dilution of 1:400 and CoraLite®488-Conjugated Goat Anti-Rabbit IgG(H+L) (SA00013-2). This data was developed using the same antibody clone with 85449-5-PBS in a different storage buffer formulation.



Biolayer interferometry (BLI) kinetic assays of 85449-5-RR against Human RIOK3 were performed. The affinity constant is below 1 pM.