For Research Use Only

## EHD2 Recombinant antibody, PBS Only (Detector)

Catalog Number:85604-1-PBS


proteintech®
Antibodies   ELISA kits   Proteins
www.ptglab.com

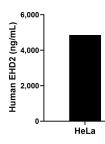
Basic Information	Catalog Number: 85604-1-PBS Size: 100ug , Concentration: 1 mg/ml by Nanodrop; Source: Rabbit Isotype: IgG Immunogen Catalog Number:	GenBank Accession Number: BC014445 GeneID (NCBI): 30846 UNIPROT ID: Q9NZN4 Full Name: EH-domain containing 2 Calculated MW: 543 aa, 61 kDa	Purification Method: Protein A purification CloneNo.: 243038H3
Applications	AG2002 Tested Applications: Cytometric bead array, Sandwich ELISA, Indirect ELISA, Sample test Species Specificity: human		
Product Information	85604-1-PBS targets EHD2 as part of a matched antibody pair: MP01971-2: 85604-3-PBS capture and 85604-1-PBS detection (validated in Cytometric bead array) MP01971-3: 85604-5-PBS capture and 85604-1-PBS detection (validated in Sandwich ELISA) Unconjugated rabbit recombinant monoclonal antibody in PBS only (BSA and azide free) storage buffer at a concentration of 1 mg/mL, ready for conjugation. Created using Proteintech's proprietary in-house recombinant technology. Recombinant production enables unrivalled batch-to-batch consistency, easy scale-up, and future security of supply. This conjugation ready format makes antibodies ideal for use in many applications including: ELISAs, multiplex		
Storage	assays requiring matched pairs, mas optimized by the end user for each a Storage: Store at -80°C. Storage Buffer: PBS Only	ss cytometry, and multiplex imaging a oplication and assay.	applications.Antibody use should be

For technical support and original validation data for this product please contact:T: 1 (888) 4PTGLAB (1-888-478-4522) (toll free<br/>in USA), or 1(312) 455-8498 (outside USA)E: proteintech@ptglab.comW: ptglab.comW: ptglab.com

This product is exclusively available under Proteintech Group brand and is not available to purchase from any other manufacturer.

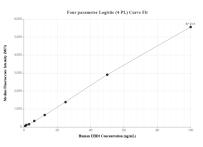
## Selected Validation Data





Sandwich ELISA standard curve of MP01971-3, Human EHD2 Recombinant Matched Antibody Pair -PBS only. 85604-5-PBS was coated to a plate as the capture antibody and incubated with serial dilutions of standard Ag2002. 85604-1-PBS was HRP conjugated as the detection antibody. Range: 1.56-100 ng/mL

The mean EHD2 concentration was determined to be 4,860.77 ng/mL in HeLa cell extract based on a 1.80 mg/mL extract load.



Cytometric bead array standard curve of MP01971-2, EHD2 Recombinant Matched Antibody Pair, PBS Only. Capture antibody: 85604-3-PBS. Detection antibody: 85604-1-PBS. Standard: Ag2002. Range: 0.781-100 ng/mL