## For Research Use Only

## Anti-Human CSF2RA/CD116 Rabbit Recombinant Antibody, PBS Only

Catalog Number: 98066-1-PBS



**Basic Information** 

Catalog Number: 98066-1-PBS

GenBank Accession Number: BC002635

**Purification Method:** 

Size:

GeneID (NCBI):

Protein A purfication

1438

CloneNo.:

241266B11

1mg, 2mg/ml Source:

**UNIPROT ID:** P15509

Rabbit Isotype:

Full Name:

colony stimulating factor 2 receptor, alpha, low-affinity (granulocyte-

macrophage)

Calculated MW:

46 kDa

**Applications** 

**Tested Applications:** 

FC, Cytometric bead array, Sandwich ELISA, Indirect

ELISA, Sample test

Species Specificity:

**Product Information** 

98066-1-PBS targets CSF2RA/CD116 as part of a matched antibody pair:

MP00953-1: 98066-1-PBS capture and 84023-1-PBS detection (validated in Cytometric bead array, Sandwich ELISA)

Unconjugated rabbit recombinant monoclonal antibody in PBS only (BSA and azide free) storage buffer at a concentration of 1 mg/mL, ready for conjugation. Created using Proteintech's proprietary in-house recombinant technology. Recombinant production enables unrivalled batch-to-batch consistency, easy scale-up, and future security of supply.

This conjugation ready format makes antibodies ideal for use in many applications including: ELISAs, multiplex assays requiring matched pairs, mass cytometry, and multiplex imaging applications. Antibody use should be optimized by the end user for each application and assay.


**Background Information** 

CD116, also named as CSF2RA CDw116 CSF2RAX CSF2RAY CSF2RX CSF2RY GM-CSF-R-alpha GMCSFR and GMR, is a low affinity receptor for granulocyte-macrophage colony-stimulating factor. CD116 transduces a signal that results in the proliferation, differentiation, and functional activation of hematopoietic cells.

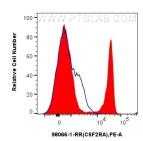
Storage

Storage: Store at -80°C. Storage Buffer: PBS Only


## Selected Validation Data




1x10^6 human PBMCs were surface stained with 0.25 ug Anti-Human CSF2RA/CD116 Rabbit Recombinant Antibody (98066-1-RR, Clone:241266B11) and PE-Conjugated AffiniPure Goat Anti-Rabbit IgG (H+L), or 0.25 ug Isotype Control. Cells were then stained with APC Anti-Human CD14 (26IC) (APC-65246, Clone: 26IC). Cells were not fixed. This data was developed using the same antibody clone with 98066-1-PBS in a different storage buffer formulation.



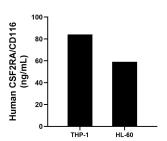
1x10^6 human PBMCs were surface stained with 0.25 ug Anti-Human CSF2RA/CD116 Rabbit Recombinant Antibody (98066-1-RR, Clone:241266B11) and PE-Conjugated AffiniPure Goat Anti-Rabbit IgG (H+L) (red), or 0.25 ug Isotype Control (blue). Cells were not fixed. This data was developed using the same antibody clone with 98066-1-PBS in a different storage buffer formulation.



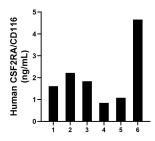
1x10^6 human PBMCs were surface stained with 0.25 ug Anti-Human CSF2RA/CD116 Rabbit Recombinant Antibody (98066-1-RR, Clone:241266B11) and PE-Conjugated AffiniPure Goat Anti-Rabbit IgG (H+L), and 0.25 ug APC Anti-Human CD14 (26IC) (APC-65246, Clone: 26IC), and 0.25 ug Isotype Control. Cells were not fixed. This data was developed using the same antibody clone with 98066-1-PBS in a different storage buffer formulation.



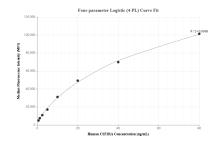
Sandwich ELISA standard curve of MP00953-1, Human CSF2RA/CD116 Recombinant Matched Antibody Pair - PBS only. 98066-1-PBS was coated to a plate as the capture antibody and incubated with serial dilutions of standard RP02335. 84023-1-PBS was HRP conjugated as the detection antibody. Range: 78.1-5000 pg/mL.



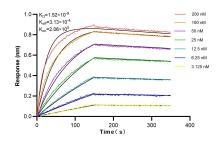
The mean CSF2RA/CD116 concentration was determined to be 84.1 ng/mL in THP-1 cell extract based on a 4.0 mg/mL extract load and 59.0 ng/mL in HL-60 cell extract based on a 5.6 mg/mL extract load.



Serum of six individual healthy human donors was measured. The CSF2RA/CD116 concentration of detected samples was determined to be 2.0 ng/mL with a range of 0.9-4.7 ng/mL



Cytometric bead array standard curve of MP00953-1, CSF2RA/CD116 Recombinant Matched Antibody Pair, PBS Only. Capture antibody: 98066-1-PBS. Detection antibody: 84023-1-PBS. Standard: RP02335. Range: 0.625-80 ng/mL



Biolayer interferometry (BLL) kinetic assays of 98066-1-RR against Human CSF2RA/CD116 were performed. The affinity constant is 1.52 nM.