For Research Use Only

Anti-Mouse PD-L1/CD274 Rabbit Recombinant Antibody, PBS Only

Catalog Number:98166-1-PBS



Purification Method:

Protein A purfication

CloneNo.:

240993E1

Basic Information

Catalog Number:

98166-1-PBS

Size:

1mg, 2 mg/ml Source: Rabbit

Isotype:

GenBank Accession Number:

NM_021893.3

GeneID (NCBI):

60533

UNIPROT ID: Q9EP73

CD274 antigen

Calculated MW:

33 kDa

Full Name:

Applications

Tested Applications:

Species Specificity:

mouse

Background Information

Programmed cell death ligand 1 (PD-L1, CD274, or B7-H1), is the first member of B7 family to be discovered. B7 family molecules are type I transmembrane proteins belonging to the immunoglobulin superfamily. In concert with their CD28 family receptors, the B7s are key regulators of the adaptive immune response. PD-L1 is suggested as a $negative\ regulator\ of\ T\ and\ B\ cell,\ and\ plays\ important\ role\ in\ mediating\ tolerance\ of\ lymphocytes\ to\ self-antigens.$ It is also involved in the costimulatory signal, essential for T-cell proliferation and production of IL10 and IFNG, in an IL2-dependent and a PD-1-independent manner.


Storage

Store at -80°C. Storage Buffer: PBS Only

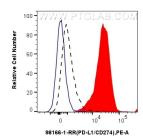
in USA), or 1(312) 455-8498 (outside USA)

W: ptglab.com

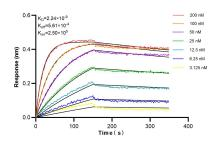
Selected Validation Data



1x10^6 untreated or anti-CD3/CD28 treated mouse splenocytes were surface stained with 0.25 ug Anti-Mouse PD-L1/CD274 Rabbit Recombinant Antibody (98166-1-RR, Clone: 240993E1) and PE-Conjugated Goat Anti-Rabbit I gG(H+L). Cells were co-stained with APC Anti-Mouse CD3. Cells were not fixed. This data was developed using the same antibody clone with 98166-1-PBS in a different storage buffer formulation



1x10^6 anti-CD3/CD28 treated mouse splenocytes were surface stained with 0.25 ug Anti-Mouse PD-L1/B7-H1 Rabbit Recombinant Antibody (98166-1-RR, Clone: 240993E1) (red) or 0.25 ug Isotype Control (blue) and PE-Conjugated Goat Anti-Rabbit IgG(H+L). 1x10^6 untreated mouse splenocytes were surface stained with 0.25 ug Anti-Mouse PD-L1/B7-H1 Rabbit Recombinant Antibody (98166-1-RR, Clone: 240993E1) (black, dashed) and PE-



Biolayer interferometry (BLI) kinetic assays of 98166-1-RR against Mouse PD-L1/CD274 were performed. The affinity constant is 2.24 nM.