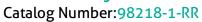
Anti-Mouse CD64 Rabbit Recombinant Antibody



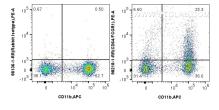


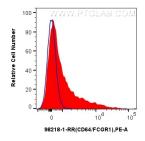
Basic Information	Catalog Number: 98218-1-RR	GenBank Accession Number: NM_010186.5	Purification Method: Protein A purfication
	Size: 100ug , 1000 µg/ml	GenelD (NCBI): 14129	CloneNo.: 241809A6
	Source: Rabbit	UNIPROT ID: P26151	
	Isotype: IgG	Full Name: Fc receptor, IgG, high affinity I	
		Calculated MW: 45 kDa	
Applications	Tested Applications: FC		
	Species Specificity: mouse		
Background Information	Fcγ receptor comprise a multigene family of integral membrane glycoproteins that exhibit complex activation or inhibitory effects on cell functions after aggregation by complexed immunoglobulin G (IgG) (PMID: 17005690). CD64, also known as Fcγ RIA, is a high-affinity receptor for the Fc region of IgG. It is expressed by monocytes/macrophages, activated neutrophils, dendritic cells, and early myeloid cells (PMID: 23293080; 19642859; 7680917). CD64 functions in both innate and adaptive immune responses.		
Storage	Storage: Store at 2 - 8°C. Stable for one Storage Buffer: PBS with 0.09% sodium azide		

For technical support and original validation data for this product please contact:T: 1 (888) 4PTGLAB (1-888-478-4522) (toll freeE: proteintech@ptglab.comin USA), or 1(312) 455-8498 (outside USA)W: ptglab.com

This product is exclusively available under Proteintech Group brand and is not available to purchase from any other manufacturer.

Selected Validation Data





1x10^{^6} mouse bone marrow cells were surface stained with 0.25 ug Anti-Mouse CD64 Rabbit Recombinant Antibody (98218-1-RR, Clone: 241809A6) or Rabbit I gG Isotype Control Recombinant Antibody (98136-1-RR, Clone: 240953C9), and PE-Conjugated Goat Anti-Rabbit IgG(H+L), Cells were co-stained with APC Anti-Mouse CD11b (M1/70) (APC-65055, Clone: M1/70). Cells were not fixed.

1x10[^]6 mouse bone marrow cells were surface stained with 0.25 ug Anti-Mouse CD64 Rabbit Recombinant Antibody (98218-1-RR, Clone: 241809A6) or Rabbit IgG Isotype Control Recombinant Antibody (98136-1-RR, Clone: 240953C9), and PE-Conjugated Goat Anti-Rabbit IgG(H+L). Cells were not fixed.