For Research Use Only

CoraLite®594 Anti-Human CD8 (UCHT4) Mouse IgG2a Recombinant Antibody



Catalog Number: CL 594-65559

Basic Information

Catalog Number: CL594-65559

Size:

100tests, 5 µl/test

Source: Mouse Isotype: IgG2a

GenBank Accession Number: BC025715

GeneID (NCBI):

ENSEMBL Gene ID: ENSG00000153563

UNIPROT ID: P01732 Full Name: CD8a molecule Calculated MW:

235 aa, 26 kDa

Purification Method:

Protein A purification CloneNo.:

Excitation/Emission maxima

wavelengths: 588 nm / 604 nm

UCHT4

Applications

Tested Applications:

Species Specificity:

human

Background Information

CD8 is a transmembrane glycoprotein composed of two disulfide-linked chains. It can be present as a homodimer of CD8a or as a heterodimer of CD8a and CD8β (PMID: 3264320; 8253791). CD8 is found on most thymocytes. The majority of class I-restricted T cells express mostly the CD8αβ heterodimer while CD8αα homodimers alone have been found on some gut intraepithelial T cells , on some T cell receptor (TCR) $\gamma\delta$ T cells and on NK cells (PMID: 2111591; 1831127; 8420975). CD8 acts as a co-receptor that binds to MHC class-I and participates in cytotoxic T cell activation (PMID: 8499079). During T cell development, CD8 is required for positive selection of CD4-/CD8+T cells (PMID: 1968084).

Storage


Storage:

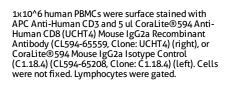
Store at 2-8°C. Avoid exposure to light.


Storage Buffer:

PBS with 0.09% sodium azide and 0.5% BSA.

Selected Validation Data







1x10^6 human PBMCs were surface stained with 5 ul CoraLite®594 Anti-Human CD8 (UCHT4) Mouse IgG2a Recombinant Antibody (CL594-65559, Clone: UCHT4) (red), or CoraLite®594 Mouse IgG2a Isotype Control (C1.18.4) (CL594-65208, Clone: C1.18.4) (blue). Cells were not fixed. Lymphocytes were gated.