For Research Use Only

CoraLite®594-conjugated TAOK3 Monoclonal antibody

Catalog Number:CL594-67451 Featured Product

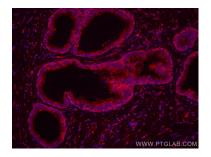


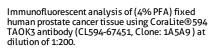
Basic Information	Catalog Number: CL594-67451	GenBank Accession Number: BC002756	Purification Method: Protein G purification
	Size: 100ul , Concentration: 1000 ug/ml by Nanodrop; Source: Mouse Isotype: IgG1 Immunogen Catalog Number: AG29146	GeneID (NCBI): 51347	CloneNo.: 1A5A9
		UNIPROT ID: Q9H2K8 Full Name: TAO kinase 3 Calculated MW: 105 kDa Observed MW: 100-105 kDa	Recommended Dilutions: IF-P 1:50-1:500 Excitation/Emission maxima wavelengths: 588 nm / 604 nm
Background Information	TAOK3(Serine/threonine-protein kinase TAO3) is also named as DPK, JIK, KDS, MAP3K18 and belongs to the STE Ser/Thr protein kinase family. It acts as an activator of the p38/MAPK14 stress-activated MAPK cascade. In respons to DNA damage, it is involved in the G2/M transition DNA damage checkpoint by activating the p38/MAPK14 stress activated MAPK cascade, probably by mediating phosphorylation of upstream MAP2K3 and MAP2K6 kinases. And this protein can be autophosphorylated(PMID:20949042).		
Storage	Storage: Store at -20°C. Avoid exposure to ligh	ıt. Stable for one year after shipme	ent.

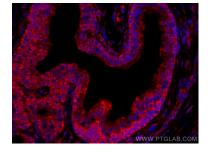
For technical support and original validation data for this product please contact: T: 1 (888) 4PTGLAB (1-888-478-4522) (toll free E: proteintech@ptglab.com in USA), or 1(312) 455-8498 (outside USA) W: ptglab.com

This product is exclusively available under Proteintech Group brand and is not available to purchase from any other manufacturer.

Selected Validation Data







Immunofluorescent analysis of (4% PFA) fixed human prostate cancer tissue using CoraLite®594 TAOK3 antibody (CL594-67451, Clone: 1A5A9) at dilution of 1:200.