For Research Use Only

CoraLite®594 Anti-Mouse CD86 Rabbit Recombinant Antibody

www.ptglab.com Catalog Number: CL594-98025

Basic Information

Catalog Number:

CL594-98025

Size:

100ug , 500 μ g/ml

Source: Rabbit

Isotype:

GenBank Accession Number:

NM_019388 GeneID (NCBI):

12524

UNIPROT ID: P42082-1

Full Name: CD86 antigen

Calculated MW: 35 kDa

Purification Method:

Protein A purification

CloneNo.: 230476B8

Excitation/Emission maxima

wavelengths: 588 nm / 604 nm

Applications

Tested Applications:

Species Specificity:

mouse

Background Information


CD86 (also known as B7-2) is a costimulatory molecule belonging to the immunoglobulin superfamily. Primarily expressed on antigen-presenting cells (APCs), including B cells, dendritic cells, and macrophages, CD86 is the ligand for two proteins at the cell surface of T cells, CD28 antigen and CTLA-4. Binding of CD86 with CD28 antigen is a costimulatory signal for activation of the T-cell. Binding of CD86 with CTLA-4 negatively regulates T-cell activation and diminishes the immune response. (PMID: 7513726; 1847722; 11029388; 27591335)


Storage

Store at 2-8°C. Avoid exposure to light. Stable for one year after shipment.


PBS with 0.09% sodium azide.

Selected Validation Data





1x10^6 untreated or LPS treated mouse splenocytes were surface stained with 0.25 ug CoraLite®594 Anti-Mouse CD86 Rabbit Recombinant Antibody (CL594-98025, Clone: 230476B8). Cells were not fixed.



1x10^6 LPS treated mouse splenocytes were surface stained with 0.25 ug CoraLite®594 Anti-Mouse CD86 Rabbit Recombinant Antibody (CL594-98025, Clone: 23047688) (red) or 0.25 ug Isotype Control (blue). 1x10^6 untreated mouse splenocytes were surface stained with 0.25 ug CoraLite®594 Anti-Mouse CD86 Rabbit Recombinant Antibody (CL594-98025, Clone:23047688) (black). Cells were not fixed.