For Research Use Only

## CoraLite®594 Anti-Human IL-7Ra/CD127 Rabbit Recombinant Antibody

Uni-rAb www.ptglab.com

Catalog Number: CL594-98074

**Basic Information** 

Catalog Number:

CL594-98074

Size:

100tests, 5 ul/test

Source: Rabbit

Isotype:

GenBank Accession Number:

AAC83204.1 GeneID (NCBI):

ENSEMBL Gene ID: ENSG00000168685

UNIPROT ID:

P16871-1(I66T, V138I)

Full Name:

52 kDa

interleukin 7 receptor Calculated MW:

**Purification Method:** 

Protein A purification

CloneNo.: 240749H2

Excitation/Emission maxima

wavelengths: 588 nm / 604 nm

**Applications** 

**Tested Applications:** 

Species Specificity:

human

**Background Information** 

CD127, also known as IL-7R subunit alpha (IL-7RA), is a type I membrane glycoprotein expressed on thymocytes, B cell precursors, most T cells, and some lymphoid and myeloid cells. IL-7R is a heterodimer composed of CD127 and the common-y chain receptor (CD132). IL-7R plays critical roles in lymphocyte development and homeostasis. CD127 can also act as a receptor for thymic stromal lymphopoietin (TSLP).

Storage


Storage:


Store at 2-8°C. Avoid exposure to light. Stable for one year after shipment.

Storage Buffer

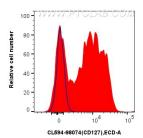
PBS with 0.09% sodium azide and 0.5% BSA.

## **Selected Validation Data**





1x10^6 human PBMCs were surface stained with CoraLite® Plus 647 Anti-Human CD3 and 5 ul CoraLite® 594 Anti-Human IL-7Ra/CD127 Rabbit Recombinant Antibody (CL594-98074, Clone: 240749H2), or CoraLite®594 Rabbit IgG Isotype Control Recombinant Antibody (CL594-98136, Clone: 240953C9). Cells were incubated with FC Receptor Block prior to staining. Cells were not fixed.



1x10^6 human PBMCs were surface stained with 5 ul CoraLite®594 Anti-Human IL-7Ra/CD127 Rabbit Recombinant Antibody (CL594-98074, Clone: 240749H2)( red), or CoraLite®594 Rabbit IgG Isotype Control Recombinant Antibody (CL594-98136, Clone: 240953C9) (blue). Cells were incubated with FC Receptor Block prior to staining. Cells were not fixed.