For Research Use Only

CoraLite®594 Anti-Human CD47 Rabbit Recombinant Antibody

Catalog Number: CL594-98131



Basic Information

Catalog Number:

CL594-98131

Size:

100tests, 5 ul/test

Source: Rabbit

Isotype:

GenBank Accession Number: BC010016

GeneID (NCBI):

UNIPROT ID: Q08722

Full Name: CD47 molecule

Calculated MW: 323 aa, 35 kDa

Purification Method:

Protein A purification

CloneNo.: 240997D8

Excitation/Emission maxima

wavelengths: 588 nm / 604 nm

Applications

Tested Applications:

Species Specificity:

human

Background Information


CD47, also known as integrin-associated protein (IAP), is a member of the immunoglobulin superfamily containing a five-pass transmembrane attachment. CD47 is heavily glycosylated and widely expressed by hematopoietic and nonhematopoietic cells. CD47 interacts with several membrane integrins and also acts as a receptor for thrombospondin (THBS1). It is involved in a range of cellular processes, including apoptosis, proliferation, adhesion, and migration. CD47 also functions as a ligand for signal regulatory protein-a (SIRPa). Upon binding CD47, SIRPa initiates a signaling cascade that results in the inhibition of phagocytosis.


Storage

Store at 2-8°C. Avoid exposure to light. Stable for one year after shipment. Storage Buffer:

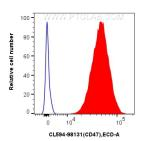
PBS with 0.09% sodium azide and 0.5% BSA.

Selected Validation Data





1x10^6 human PBMCs were surface stained with 5 ul Coralite®594 Anti-Human CD47 Rabbit RecAb (CL594-98131, Clone: 240997D8) or Coralite®594 Rabbit IgG Isotype Control RecAb (CL594-98136, Clone: 240953C9). Cells were incubated with FC Receptor Block prior to staining. Cells were not fixed.



1x10^6 human PBMCs were surface stained with 5 ul CoraLite®594 Anti-Human CD47 Rabbit RecAb (CL594-98131, Clone: 240997D8) or CoraLite®594 Rabbit 1gG Isotype Control RecAb (CL594-98136, Clone: 240953C9) (blue). Cells were incubated with FC Receptor Block prior to staining. Cells were not fixed.