For Research Use Only

CoraLite®594 Anti-Mouse CXCR4/CD184 Rabbit Recombinant Antibody



Catalog Number: CL594-98233

Basic Information

Catalog Number: CL594-98233

100ug , 500 μ g/ml

Source: Rabbit Isotype:

GenBank Accession Number:

NM_009911.3 GeneID (NCBI):

12767 **UNIPROT ID:** P70658

Full Name:

chemokine (C-X-C motif) receptor 4

Calculated MW:

40kDa

Purification Method:

Protein A purification CloneNo.: 241956H2

Excitation/Emission maxima

wavelengths: 588 nm / 604 nm

Applications

Tested Applications:

Species Specificity:

mouse

Background Information


C-X-C chemokine receptor type 4 (CXCR4, also known as CD184) is a widely expressed G protein-coupled seventransmembrane receptor. CXCL12/SDF-1 is the biological ligand for CXCR4. The binding of CXCL12 to CXCR4 induces intracellular signaling through several divergent pathways initiating signals related to chemotaxis, cell survival and/or proliferation, increase in intracellular calcium, and gene transcription (PMID: 20484021). CXCR4 also functions as a coreceptor for HIV-1 entry (PMID: 9427609).


Storage

Store at 2-8°C. Avoid exposure to light. Stable for one year after shipment.

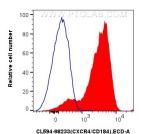
PBS with 0.09% sodium azide.

Selected Validation Data





1x10^6 mouse thymocytes were surface stained with FITC Plus Anti-Mouse CD4 (GK1.5) (FITC-65104, Clone: GK1.5), and 0.25 ug CoraLite®594 Anti-Mouse CXCR4/CD184 Rabbit RecAb (CL594-98233, Clone: 241956H2) or CoraLite®594 Rabbit IgG Isotype Control RecAb (CL594-98136, Clone: 240953C9). Cells were not fixed.



1x10^6 mouse thymocytes were surface stained with 0.25 ug CoraLite®594 Anti-Mouse CXCR4/CD184 Rabbit RecAb (CL594-98233, Clone: 241956H2) (red) or CoraLite®594 Rabbit IgG Isotype Control RecAb (CL594-98136, Clone: 240953C9) (blue). Cells were not fixed.