For Research Use Only

## FITC Plus Anti-Mouse CD27 Rabbit Recombinant Antibody

Catalog Number: FITC-98160



**Basic Information** 

Catalog Number:

FITC-98160

Size:

100ug , 500  $\mu$ g/ml

Source: Rabbit

Isotype:

GenBank Accession Number:

NM\_001033126.2

GeneID (NCBI):

21940 **UNIPROT ID:** 

P41272 Full Name: CD27 antigen

Calculated MW:

28kDa

**Purification Method:** 

Protein A purification

CloneNo.: 241378E11

Excitation/Emission maxima

wavelengths: 495 nm / 524 nm

**Applications** 

**Tested Applications:** 

Species Specificity:

mouse

**Background Information** 

CD27 (also known as TNFRSF7) is a type I glycoprotein expressed on some B cells and the majority of T cells, and is a member of the tumor necrosis factor (TNF) receptor family. CD27 is required for generation and long-term maintenance of T cell immunity (PMID: 11062504). It is a receptor for CD70 (CD27L). Ligation of CD27 by CD70 induces strong ubiquitination of TRAF and the activation of both canonical and non-canonical NF-kappaB pathways, as well as the JNK pathway (PMID: 19426224). CD27 may also play a role in apoptosis through association with SIVA1.


Storage


Store at 2-8°C. Avoid exposure to light. Stable for one year after shipment.

Storage Buffer:

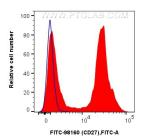
PBS with 0.09% sodium azide.

## **Selected Validation Data**





1x10^6 mouse splenocytes were surface stained with APC Anti-Mouse CD3 (17A2) (APC-65077, Clone:17A2) and 0.25 ug FITC Plus Anti-Mouse CD27 Rabbit Recombinant Antibody (FITC-98160, Clone:241378E11) or 0.25 ug FITC Plus Rabbit IgG Isotype Control RecAb (FITC-98136, Clone: 240953C9). Cells were not fixed.



1x10^6 mouse splenocytes were surface stained with 0.25 ug FITC Plus Anti-Mouse CD27 Rabbit Recombinant Antibody (FITC-98160, Clone: 241378E11) (red), or 0.25 ug FITC Plus Rabbit IgG Isotype Control RecAb (FITC-98136, Clone: 240953C9) (blue). Cells were not fixed.