For Research Use Only

FITC Plus Anti-Mouse CEACAM1/CD66a Rabbit Recombinant Antibody

Catalog Number: FITC-98185



Basic Information

Catalog Number:

FITC-98185

Size: 100ug , 500 ug/ml

Source: Rabbit Isotype:

Immunogen Catalog Number:

57 kDa

Purification Method:

Protein A purification CloneNo.:

241856H5

Excitation/Emission maxima wavelengths:

495 nm / 524 nm

Applications

Tested Applications:

Species Specificity:

mouse

Background Information

CEACAM1, also known as CD66a or BGP (biliary glycoprotein), is a member of the cacinoembryonic antigen (CEA) family which belongs to the immunoglobulin superfamily of cell adhesion molecules (PMID: 16919437). CEACAMs play major roles in cell-cell and cell-ECM adhesion and have been implicated in the control of cell proliferation, angiogenesis, and tissue remodeling (PMID: 23021083). CEACAM1 is a transmembrane glycoprotein that is expressed on epithelial, endothelial, and immune cells (PMID: 30314283). CEACAM1 has been demonstrated to play a role in morphogenesis, apoptosis, angiogenesis, cell proliferation, cell motility, fibrosis, and immunity (PMID: 31604530).

GenBank Accession Number:

carcinoembryonic antigen-related

cell adhesion molecule 1 Calculated MW:

GeneID (NCBI): 26365

UNIPROT ID: P31809-1

Full Name:

Storage


Store at 2-8°C. Avoid exposure to light. Stable for one year after shipment.


Storage Buffer

PBS with 0.09% sodium azide, pH7.3

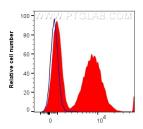
in USA), or 1(312) 455-8498 (outside USA)

Selected Validation Data





1x10^6 mouse splenocytes were surface stained with APC Anti-Mouse CD45R (B220) (RA3-6B2) (APC-65139, Clone: RA3-6B2) and 0.25 ug FITC Plus Anti-Mouse CEACAM1/CD66a Rabbit RecAb (FITC-98185, Clone: 244856H5) or FITC Plus Rabbit IgG Isotype Control RecAb (FITC-98136, Clone: 240953C9). Cells were incubated with FC Receptor Block prior to staining. Cells were not fixed.



1x10^6 mouse splenocytes were surface stained 0.25 ug FITC Plus Anti-Mouse CEACAM1/CD66a Rabbit RecAb (FITC-98185, Clone: 241856H5) (red), or FITC Plus Rabbit IgG Isotype Control RecAb (FITC-98136, Clone: 240953C9) (blue). Cells were incubated with FC Receptor Block prior to staining. Cells were not fixed.