



# IHCeasy Vimentin Ready-To-Use IHC Kit

Catalog Number: KHC0039

**General Information** 

Sample type: FFPE tissue Cited sample type: Reactivity: Human Cited Reactivity: Assay type: Immunohistochemistry Primary antibody type: Mouse Monoclonal

Secondary antibody type: Polymer-HRP-Goat anti-Mouse

### Kit Component

Antigen Retrieval Buffer 100 mL	50×
Washing Buffer 100 mL × 2	20×
Blocking Buffer 5 mL	RTU
Primary Antibody 5 mL	RTU
Secondary Antibody 5 mL	RTU
Chromogen Component A 0.2 mL	RTU
Chromogen Component B 4 mL	RTU
Signal Enhancer 5 mL	RTU
Counter Staining Reagent 5 mL	RTU
Mounting Media 5 mL	RTU
Control Slide 1 slide (Optional)	FFPE
Datasheet 1 Copy	
Manual 1 Copy	

## Storage Instructions

All the reagents are stored at 2-8°C. The kit is stable for 6 months from the date of receipt.

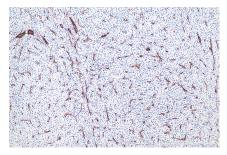
### Background

Vimentin(VIM), belongs to the intermediate filament family. Vimentin is class-III intermediate filaments found in various non-epithelial cells, especially mesenchymal cells. Vimentin is important for stabilizing the architecture of the cytoplasm. Monocyte-derived macrophages secrete vimentin into the extracellular space in vitro. Secretion of vimentin was enhanced by the proinflammatory cytokine tumor necrosis factor-alpha and inhibited by the antiinflammatory cytokine IL10, suggesting that vimentin is involved in the immune response. Vimentin has specialized functions that contribute to specific dynamic cellular processes.

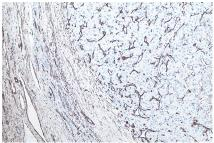
## Synonyms

VIM, Vimentin

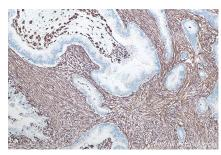
#### **Selected Validation Data**



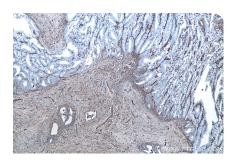
Immunohistochemical analysis of paraffinembedded human liver cancer tissue slide using KHC0039 (Vimentin IHC Kit).



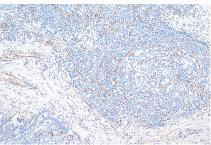
Immunohistochemical analysis of paraffinembedded human liver cancer tissue slide using KHC0039 (Vimentin IHC Kit).



Immunohistochemical analysis of paraffinembedded human pancreas cancer tissue slide using KHC0039 (Vimentin IHC Kit).



Immunohistochemical analysis of paraffinembedded human endometrial cancer tissue slide using KHC0039 (Vimentin IHC Kit).



Immunohistochemical analysis of paraffinembedded human colon cancer tissue slide using KHC0039 (Vimentin IHC Kit).