



IHCeasy FBXO32 Ready-To-Use IHC Kit

Catalog Number: KHC0329

General Information

Sample type: FFPE tissue Cited sample type: Reactivity: Human, Mouse, Rat Cited Reactivity: Assay type: Immunohistochemistry Primary antibody type: Mouse Monoclonal

Secondary antibody type: Polymer-HRP-Goat anti-Mouse

Kit Component

Antigen Retrieval Buffer 100 mL	50×
Washing Buffer 100 mL × 2	20×
Blocking Buffer 5 mL	RTU
Primary Antibody 5 mL	RTU
Secondary Antibody 5 mL	RTU
Chromogen Component A 0.2 mL	RTU
Chromogen Component B 4 mL	RTU
Signal Enhancer 5 mL	RTU
Counter Staining Reagent 5 mL	RTU
Mounting Media 5 mL	RTU
Control Slide 1 slide (Optional)	FFPE
Datasheet 1 Copy	
Manual 1 Copy	

Storage Instructions

All the reagents are stored at 2-8°C. The kit is stable for 6 months from the date of receipt.

Background

FBXO32 (F box only protein 32), also known as Atrogin 1 or MAFbx, is a member of the F-box protein family which is characterized by an approximately 40 amino acid motif F-box. This protein is an E3 ubiquitin ligase that is markedly up-regulated in muscle atrophy. FBXO32 is thus a potential drug target for the treatment of muscle atrophy. Some data support that FBXO32 may play an important role in tumorigenesis. Recent study reveal that FBXO32 targets the oncogenic protein c-Myc for ubiquitination and degradation through the proteasome pathway.

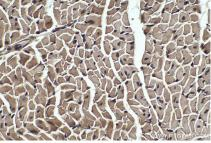
Synonyms

Atrogin 1, F box only protein 32, F box protein 32, Fbx32, FBXO32, FLJ32424, MAFbx, Muscle atrophy F box protein

Selected Validation Data



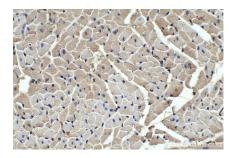
Immunohistochemical analysis of paraffinembedded human stomach cancer tissue slide using KHC0329 (FBXO32 IHC Kit).



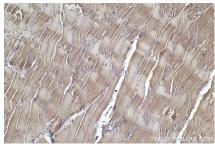
Immunohistochemical analysis of paraffinembedded mouse heart tissue slide using KHC0329 (FBXO32 IHC Kit).



Immunohistochemical analysis of paraffinembedded mouse skeletal muscle tissue slide using KHC0329 (FBXO32 IHC Kit).



Immunohistochemical analysis of paraffinembedded rat heart tissue slide using KHC0329 (FBXO32 IHC Kit).



Immunohistochemical analysis of paraffinembedded rat skeletal muscle tissue slide using KHC0329 (FBXO32 IHC Kit).