



IHCeasy MTCO2/COX2 Ready-To-Use IHC Kit

Catalog Number: KHC0575

General Information

Sample type: FFPE tissue Cited sample type: Reactivity: Human, Mouse, Rat Cited Reactivity: Assay type: Immunohistochemistry Primary antibody type: Rabbit Polyclonal

Secondary antibody type: Polymer-HRP-Goat anti-Rabbit

Kit Component

Component	Size	Concentration
Antigen Retrieval Buffer	100 mL	50×
Washing Buffer	100 mL ×2	20×
Blocking Buffer	5 mL	RTU
Primary Antibody	5 mL	RTU
Secondary Antibody	5 mL	RTU
Chromogen Component A	0.2 mL	RTU
Chromogen Component B	4 mL	RTU
Signal Enhancer	5 mL	RTU
Counter Staining Reagent	5 mL	RTU
Mounting Media	5 mL	RTU
Control Slide	1 slide (Optional)	FFPE
Datasheet	1 Copy	
Manual	1 Copy	

Storage Instructions

All the reagents are stored at 2-8°C. The kit is stable for 6 months from the date of receipt.

Background

COX2, also named as COII, COXII and MTCO2, belongs to the cytochrome c oxidase subunit 2 family. It is the component of the respiratory chain that catalyzes the reduction of oxygen to water. Subunits 1-3 form the functional core of the enzyme complex. Subunit 2 transfers the electrons from cytochrome c via its binuclear copper A center to the bimetallic center of the catalytic subunit 1. Defects in COX2 are a cause of mitochondrial complex IV deficiency (MT-C4D).

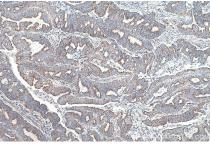
Synonyms

COII, COX2, COXII, cytochrome c oxidase II, Cytochrome c oxidase subunit 2, MT CO2, MTCO2, mtcox2

Selected Validation Data



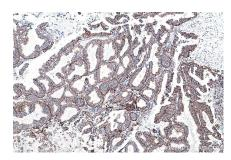
Immunohistochemical analysis of paraffinembedded human colon tissue slide using KHC0575 (MTCO2 IHC Kit).



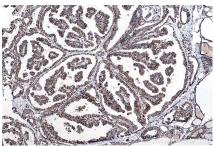
Immunohistochemical analysis of paraffinembedded human colon cancer tissue slide using KHC0575 (MTCO2 IHC Kit).



Immunohistochemical analysis of paraffinembedded human liver cancer tissue slide using KHC0575 (MTCO2 IHC Kit).



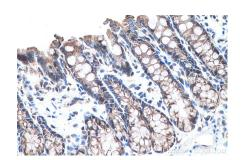
Immunohistochemical analysis of paraffinembedded human ovary tumor tissue slide using KHC0575 (MTCO2 IHC Kit).



Immunohistochemical analysis of paraffinembedded human thyroid cancer tissue slide using KHC0575 (MTCO2 IHC Kit).



Immunohistochemical analysis of paraffinembedded mouse small intestine tissue slide using KHC0575 (MTCO2 IHC Kit).



Immunohistochemical analysis of paraffinembedded rat colon tissue slide using KHC0575 (MTCO2 IHC Kit).