



IHCeasy PCBP1 Ready-To-Use IHC Kit

Catalog Number: KHC0740

General Information

Sample type: FFPE tissue Cited sample type: Reactivity: Human, Mouse, Rat Cited Reactivity: Assay type: Immunohistochemistry Primary antibody type: Rabbit Polyclonal

Secondary antibody type: Polymer-HRP-Goat anti-Rabbit

Kit Component

| Antigen Retrieval Buffer 100 mL | 50× |
|----------------------------------|------|
| | |
| Washing Buffer 100 mL × 2 | 20× |
| Blocking Buffer 5 mL | RTU |
| Primary Antibody 5 mL | RTU |
| Secondary Antibody 5 mL | RTU |
| Chromogen Component A 0.2 mL | RTU |
| Chromogen Component B 4 mL | RTU |
| Signal Enhancer 5 mL | RTU |
| Counter Staining Reagent 5 mL | RTU |
| Mounting Media 5 mL | RTU |
| Control Slide 1 slide (Optional) | FFPE |
| Datasheet 1 Copy | |
| Manual 1 Copy | |

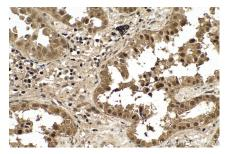
Storage Instructions

All the reagents are stored at 2-8°C. The kit is stable for 6 months from the date of receipt.

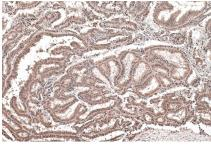
Synonyms

Alpha CP1, hnRNP E1, hnRNP X, hnRNP-E1, HNRPE1, HNRPX, PCBP1, poly(rC) binding protein 1

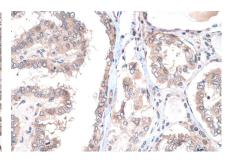
Selected Validation Data



Immunohistochemical analysis of paraffinembedded human lung cancer tissue slide using KHC0740 (PCBP1 IHC Kit).



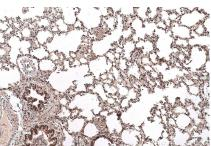
Immunohistochemical analysis of paraffinembedded human ovary tumor tissue slide using KHC0740 (PCBP1 IHC Kit).



Immunohistochemical analysis of paraffinembedded human thyroid cancer tissue slide using KHC0740 (PCBP1 IHC Kit).



Immunohistochemical analysis of paraffinembedded mouse lung tissue slide using KHC0740 (PCBP1 IHC Kit).



Immunohistochemical analysis of paraffinembedded rat lung tissue slide using KHC0740 (PCBP1 IHC Kit).