



IHCeasy CALU Ready-To-Use IHC Kit

Catalog Number: KHC0795

General Information

Sample type: FFPE tissue Cited sample type: Reactivity: Human, Mouse, Rat Cited Reactivity: Assay type: Immunohistochemistry Primary antibody type: Mouse Monoclonal Secondary antibody type:

Secondary antibody type: Polymer-HRP-Goat anti-Mouse

Kit Component

Antigen Retrieval Buffer 100 mL	50×
Washing Buffer 100 mL × 2	20×
Blocking Buffer 5 mL	RTU
Primary Antibody 5 mL	RTU
Secondary Antibody 5 mL	RTU
Chromogen Component A 0.2 mL	RTU
Chromogen Component B 4 mL	RTU
Signal Enhancer 5 mL	RTU
Counter Staining Reagent 5 mL	RTU
Mounting Media 5 mL	RTU
Control Slide 1 slide (Optional)	FFPE
Datasheet 1 Copy	
Manual 1 Copy	

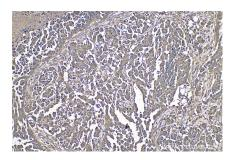
Storage Instructions

All the reagents are stored at 2-8°C. The kit is stable for 6 months from the date of receipt.

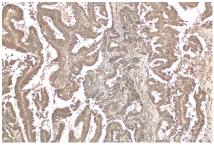
Synonyms

CALU, calumenin, Crocalbin, FLJ90608, IEF SSP 9302

Selected Validation Data




Immunohistochemical analysis of paraffinembedded human colon cancer tissue slide using KHC0795 (CALU IHC Kit).



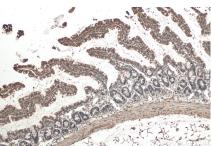
Immunohistochemical analysis of paraffinembedded human ovary tumor tissue slide using KHC0795 (CALU IHC Kit).



Immunohistochemical analysis of paraffinembedded mouse colon tissue slide using KHC0795 (CALU IHC Kit).



Immunohistochemical analysis of paraffinembedded mouse placenta tissue slide using KHC0795 (CALU IHC Kit).



Immunohistochemical analysis of paraffinembedded rat colon tissue slide using KHC0795 (CALU IHC Kit).