



IHCeasy IL6ST/GP130 Ready-To-Use IHC Kit

Catalog Number: KHC0811

General Information

Sample type: FFPE tissue Cited sample type: Reactivity: Human Cited Reactivity: Assay type: Immunohistochemistry Primary antibody type: Mouse Monoclonal

Secondary antibody type: Polymer-HRP-Goat anti-Mouse

Kit Component

Component	Size	Concentration
Antigen Retrieval Buffer	100 mL	50×
Washing Buffer	100 mL ×2	20×
Blocking Buffer	5 mL	RTU
Primary Antibody	5 mL	RTU
Secondary Antibody	5 mL	RTU
Chromogen Component A	0.2 mL	RTU
Chromogen Component B	4 mL	RTU
Signal Enhancer	5 mL	RTU
Counter Staining Reagent	5 mL	RTU
Mounting Media	5 mL	RTU
Control Slide	1 slide (Optional)	FFPE
Datasheet	1 Copy	
Manual	1 Copy	

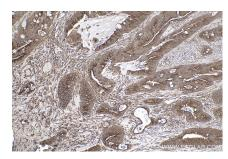
Storage Instructions

All the reagents are stored at 2-8°C. The kit is stable for 6 months from the date of receipt.

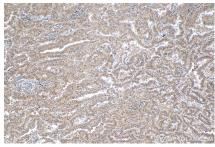
Synonyms

CD130, CDw130, Glycoprotein 130, GP130, GP130 RAPS, IL 6 receptor subunit beta, IL 6R beta, IL 6R subunit beta, IL 6RB, IL6R beta, IL-6RB, IL6ST, Membrane glycoprotein 130


Selected Validation Data



Immunohistochemical analysis of paraffinembedded human colon cancer tissue slide using KHC0811 (IL6ST/GP130 IHC Kit).



Immunohistochemical analysis of paraffinembedded human lung cancer tissue slide using KHC0811 (IL6ST/GP130 IHC Kit).



Immunohistochemical analysis of paraffinembedded human tonsillitis tissue slide using KHC0811 (IL6ST/GP130 IHC Kit).