



IHCeasy ABCB1 Ready-To-Use IHC Kit

Catalog Number: KHC0820

General Information

Sample type: FFPE tissue Cited sample type: Reactivity: Human, Mouse, Rat Cited Reactivity: Assay type: Immunohistochemistry Primary antibody type: Rabbit Polyclonal

Secondary antibody type: Polymer-HRP-Goat anti-Rabbit

Kit Component

Component	Size	Concentration
Antigen Retrieval Buffer	100 mL	50×
Washing Buffer	100 mL ×2	20×
Blocking Buffer	5 mL	RTU
Primary Antibody	5 mL	RTU
Secondary Antibody	5 mL	RTU
Chromogen Component A	0.2 mL	RTU
Chromogen Component B	4 mL	RTU
Signal Enhancer	5 mL	RTU
Counter Staining Reagent	5 mL	RTU
Mounting Media	5 mL	RTU
Control Slide	1 slide (Optional)	FFPE
Datasheet	1 Copy	
Manual	1 Copy	

Storage Instructions

All the reagents are stored at 2-8°C. The kit is stable for 6 months from the date of receipt.

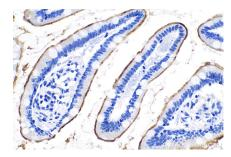
Background

ABCB1 (also known as P-gp/ P-glycoprotein, MDR1/multidrug-resistance 1) is a plasma membrane protein first discovered in multidrug resistant tumor cells. ABCB1 can extrude a large number of medically relevant compounds from cells and causes drug resistance. ABCB1 is expressed in a variety of human cancers as well as normal tissues including brain, and placenta. Overexpression of ABCB1 correlates with a negative prognosis in several types of cancer.

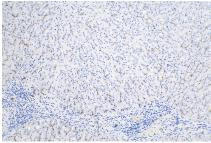
Synonyms

ABC20, ABCB1, CD243, CLCS, GP170, MDR1, Multidrug resistance protein 1, P glycoprotein, P glycoprotein 1, P GP, P-gp, PGY1

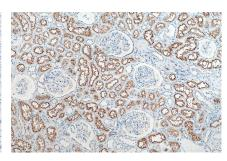
Selected Validation Data



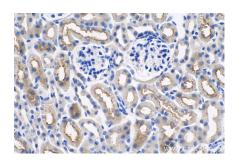
Immunohistochemical analysis of paraffinembedded human small intestine tissue slide using KHC0820 (P glycoprotein IHC Kit).



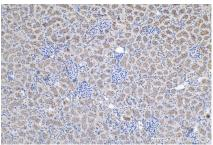
Immunohistochemical analysis of paraffinembedded human liver tissue slide using KHC0820 (P glycoprotein IHC Kit).



Immunohistochemical analysis of paraffinembedded human kidney tissue slide using KHC0820 (P glycoprotein IHC Kit).



Immunohistochemical analysis of paraffinembedded mouse kidney tissue slide using KHC0820 (P glycoprotein IHC Kit).



Immunohistochemical analysis of paraffinembedded rat kidney tissue slide using KHC0820 (P glycoprotein IHC Kit).