



IHCeasy LSM5 Ready-To-Use IHC Kit

Catalog Number: KHC0840

General Information

Sample type: FFPE tissue Cited sample type: Reactivity: Human, Mouse, Rat Cited Reactivity: Assay type: Immunohistochemistry Primary antibody type: Rabbit Polyclonal

Secondary antibody type: Polymer-HRP-Goat anti-Rabbit

Kit Component

Component	Size	Concentration
Antigen Retrieval Buffer	100 mL	50×
Washing Buffer	100 mL ×2	20×
Blocking Buffer	5 mL	RTU
Primary Antibody	5 mL	RTU
Secondary Antibody	5 mL	RTU
Chromogen Component A	0.2 mL	RTU
Chromogen Component B	4 mL	RTU
Signal Enhancer	5 mL	RTU
Counter Staining Reagent	5 mL	RTU
Mounting Media	5 mL	RTU
Control Slide	1 slide (Optional)	FFPE
Datasheet	1 Copy	
Manual	1 Copy	

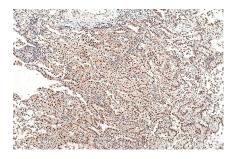
Storage Instructions

All the reagents are stored at 2-8°C. The kit is stable for 6 months from the date of receipt.

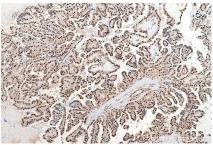
Synonyms

LSM5, YER146W

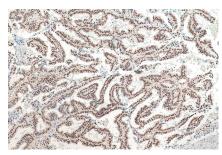
Selected Validation Data



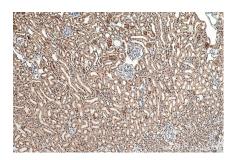
Immunohistochemical analysis of paraffinembedded human lung cancer tissue slide using KHC0840 (LSM5 IHC Kit).



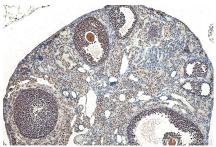
Immunohistochemical analysis of paraffinembedded human thyroid cancer tissue slide using KHC0840 (LSM5 IHC Kit).



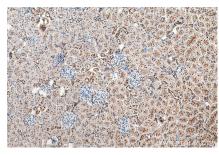
Immunohistochemical analysis of paraffinembedded human ovary tumor tissue slide using KHC0840 (LSM5 IHC Kit).



Immunohistochemical analysis of paraffinembedded mouse kidney tissue slide using KHC0840 (LSM5 IHC Kit).



Immunohistochemical analysis of paraffinembedded mouse ovary tissue slide using KHC0840 (LSM5 IHC Kit).



Immunohistochemical analysis of paraffinembedded rat kidney tissue slide using KHC0840 (LSM5 IHC Kit).