



# IHCeasy EPRS Ready-To-Use IHC Kit

Catalog Number: KHC0869

**General Information** 

Sample type: FFPE tissue Cited sample type: Reactivity: Human, Mouse, Rat Cited Reactivity: Assay type: Immunohistochemistry Primary antibody type: Mouse Monoclonal

Secondary antibody type: Polymer-HRP-Goat anti-Mouse

#### Kit Component

Antigen Retrieval Buffer 100 mL	50×
Washing Buffer 100 mL × 2	20×
Blocking Buffer 5 mL	RTU
Primary Antibody 5 mL	RTU
Secondary Antibody 5 mL	RTU
Chromogen Component A 0.2 mL	RTU
Chromogen Component B 4 mL	RTU
Signal Enhancer 5 mL	RTU
Counter Staining Reagent 5 mL	RTU
Mounting Media 5 mL	RTU
Control Slide 1 slide (Optional)	FFPE
Datasheet 1 Copy	
Manual 1 Copy	

## **Storage Instructions**

All the reagents are stored at 2-8°C. The kit is stable for 6 months from the date of receipt.

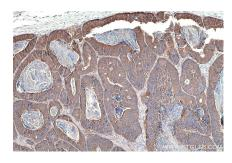
### Background

EPRS is a bifunctional aminoacyl-tRNA synthetase that catalyzes the aminoacylation of glutamic acid and proline tRNA species. The N and C termini contain ERS and PRS catalytic domains, respectively, joined by a 300 amino acid linker containing three tandem WHEP-TRS (referred to as WHEP) domains. EPRS has a special role in GAIT-mediated translational control, as it is solely responsible for recognition and interaction with GAIT elements in target mRNAs.

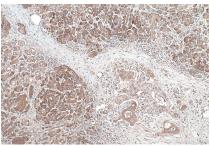
#### **Synonyms**

DKFZp313B047, EARS, EPRS, GLNS, GLUPRORS, GluRS Prolyl tRNA synthetase, Glutamate tRNA ligase, PARS, PIG32, Proline tRNA ligase, QARS, QPRS

#### **Selected Validation Data**



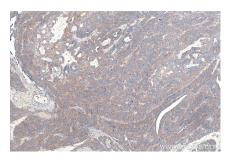
Immunohistochemical analysis of paraffinembedded human colon cancer tissue slide using KHC0869 (EPRS IHC Kit).



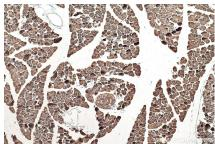
Immunohistochemical analysis of paraffinembedded human pancreas cancer tissue slide using KHC0869 (EPRS IHC Kit).



Immunohistochemical analysis of paraffinembedded human renal cell carcinoma tissue slide using KHC0869 (EPRS IHC Kit).



Immunohistochemical analysis of paraffinembedded human ovary tumor tissue slide using KHC0869 (EPRS IHC Kit).



Immunohistochemical analysis of paraffinembedded mouse pancreas tissue slide using KHC0869 (EPRS IHC Kit).



Immunohistochemical analysis of paraffinembedded mouse brain tissue slide using KHC0869 (EPRS IHC Kit).



Immunohistochemical analysis of paraffinembedded rat brain tissue slide using KHC0869 (EPRS IHC Kit).