



# IHCeasy USO1 Ready-To-Use IHC Kit

Catalog Number: KHC0884

General Information

Sample type: FFPE tissue Cited sample type: Reactivity: Human, Mouse Cited Reactivity: Assay type: Immunohistochemistry Primary antibody type: Mouse Monoclonal

Secondary antibody type: Polymer-HRP-Goat anti-Mouse

#### Kit Component

Component	Size	Concentration
Antigen Retrieval Buffer	100 mL	50×
Washing Buffer	100 mL ×2	20×
Blocking Buffer	5 mL	RTU
Primary Antibody	5 mL	RTU
Secondary Antibody	5 mL	RTU
Chromogen Component A	0.2 mL	RTU
Chromogen Component B	4 mL	RTU
Signal Enhancer	5 mL	RTU
Counter Staining Reagent	5 mL	RTU
Mounting Media	5 mL	RTU
Control Slide	1 slide (Optional)	FFPE
Datasheet	1 Copy	
Manual	1 Copy	

### Storage Instructions

All the reagents are stored at 2-8°C. The kit is stable for 6 months from the date of receipt.

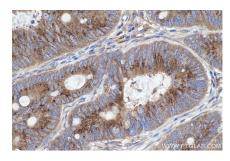
#### Background

USO1, also known as p115, TAP (transcytosis-associated protein) or VDP (vesicle docking protein) is a general vesicular transport factor and plays an important role at different steps of vesicular transport. It is a 962-residue peripheral membrane protein which recycles between the cytosol and the Golgi apparatus during interphase. p115 forms stable homodimers. Rab1 recruits p115 to coat protein complex II (COPII) vesicles during budding from the endoplasmic reticulum, where p115 interacts directly with a select set of SNARE proteins. p115 is required for intra-Golgi transport, and also functions in endoplasmic reticulum to Golgi trafficking, Golgi biogenesis and exocytotic transport.

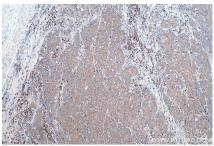
## Synonyms

P115, Protein USO1 homolog, TAP, USO1, VDP, Vesicle docking protein

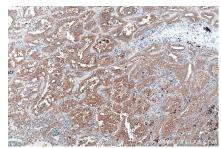
#### **Selected Validation Data**



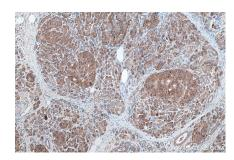
Immunohistochemical analysis of paraffinembedded human colon cancer tissue slide using KHC0884 (USO1 IHC Kit).



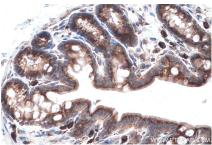
Immunohistochemical analysis of paraffinembedded human stomach cancer tissue slide using KHC0884 (USO1 IHC Kit).



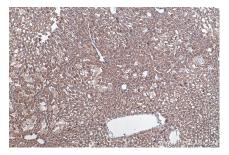
Immunohistochemical analysis of paraffinembedded human lung cancer tissue slide using KHC0884 (USO1 IHC Kit).



Immunohistochemical analysis of paraffinembedded human pancreas cancer tissue slide using KHC0884 (USO1 IHC Kit).



Immunohistochemical analysis of paraffinembedded mouse colon tissue slide using KHC0884 (USO1 IHC Kit).



Immunohistochemical analysis of paraffinembedded mouse liver tissue slide using KHC0884 (USO1 IHC Kit).