



IHCeasy HDGF Ready-To-Use IHC Kit

Catalog Number: KHC0898

General Information

Sample type: FFPE tissue Cited sample type: Reactivity: Human Cited Reactivity: Assay type: Immunohistochemistry Primary antibody type: Rabbit Polyclonal

Secondary antibody type: Polymer-HRP-Goat anti-Rabbit

Kit Component

Antigen Retrieval Buffer 100 mL	50×
Washing Buffer 100 mL × 2	20×
Blocking Buffer 5 mL	RTU
Primary Antibody 5 mL	RTU
Secondary Antibody 5 mL	RTU
Chromogen Component A 0.2 mL	RTU
Chromogen Component B 4 mL	RTU
Signal Enhancer 5 mL	RTU
Counter Staining Reagent 5 mL	RTU
Mounting Media 5 mL	RTU
Control Slide 1 slide (Optional)	FFPE
Datasheet 1 Copy	
Manual 1 Copy	

Storage Instructions

All the reagents are stored at 2-8°C. The kit is stable for 6 months from the date of receipt.

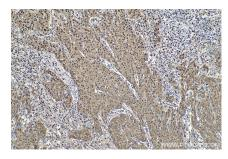
Background

HDGF, also named as HMG1L2, belongs to the HDGF family. HDGF is a mitogen for many cell types with nuclear localization necessary for its mitogenic activity. HDGF has also been identified as an important prognostic marker in pathologic cell growth, as it is overexpressed in a number of cancers with expression linked to a poor outcome in lung, esophageal, pancreatic and hepatic cancer.HDGF is highly expressed in human NSCLC tissues, predicting worse prognosis in resected NSCLCs. It might be useful molecular biomarker for predicting the prognosis of resected NSCLCs.

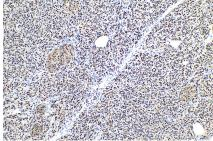
Synonyms

HDGF, Hepatoma derived growth factor, HMG 1L2, HMG1L2

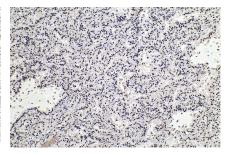
Selected Validation Data



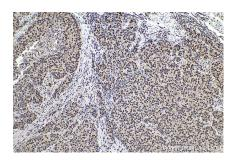
Immunohistochemical analysis of paraffinembedded human cervical cancer tissue slide using KHC0898 (HDGF IHC Kit).



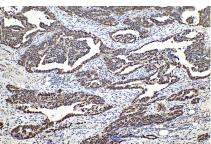
Immunohistochemical analysis of paraffinembedded human pancreas cancer tissue slide using KHC0898 (HDGF IHC Kit).



Immunohistochemical analysis of paraffinembedded human lung cancer tissue slide using KHC0898 (HDGF IHC Kit).



Immunohistochemical analysis of paraffinembedded human stomach cancer tissue slide using KHC0898 (HDGF IHC Kit).



Immunohistochemical analysis of paraffinembedded human ovary tumor tissue slide using KHC0898 (HDGF IHC Kit).