



IHCeasy POLR2E/RPB5 Ready-To-Use IHC Kit

Catalog Number: KHC0929

General Information

Sample type: FFPE tissue Cited sample type: Reactivity: Human, Mouse, Rat Cited Reactivity: Assay type: Immunohistochemistry Primary antibody type: Rabbit Polyclonal

Secondary antibody type: Polymer-HRP-Goat anti-Rabbit

Kit Component

Component	Size	Concentration
Antigen Retrieval Buffer	100 mL	50×
Washing Buffer	100 mL ×2	20×
Blocking Buffer	5 mL	RTU
Primary Antibody	5 mL	RTU
Secondary Antibody	5 mL	RTU
Chromogen Component A	0.2 mL	RTU
Chromogen Component B	4 mL	RTU
Signal Enhancer	5 mL	RTU
Counter Staining Reagent	5 mL	RTU
Mounting Media	5 mL	RTU
Control Slide	1 slide (Optional)	FFPE
Datasheet	1 Copy	
Manual	1 Copy	

Storage Instructions

All the reagents are stored at 2-8°C. The kit is stable for 6 months from the date of receipt.

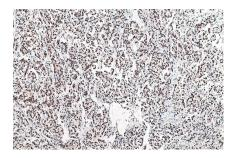
Background

DNA-dependent RNA polymerase catalyzes the transcription of DNA into RNA using the four ribonucleoside triphosphates as substrates. Common component of RNA polymerases I, II and III which synthesize ribosomal RNA precursors, mRNA precursors and many functional non-coding RNAs, and small RNAs, such as 55 rRNA and tRNAs, respectively. polymerase (RNA) II is the central component of the basal RNA polymerase II transcription machinery. Pols are composed of mobile elements that move relative to each other. In Pol II, POLR2E (Polymerase (RNA) II (DNA directed) polypeptide E) /RPB5 is part of the lower jaw surrounding the central large cleft and thought to grab the incoming DNA template. Seems to be the major component in this process.

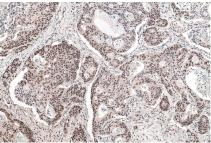
Synonyms

hRPB25, hsRPB5, POLR2E, RPABC1, RPB5, RPB5 homolog, XAP4

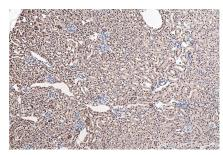
Selected Validation Data



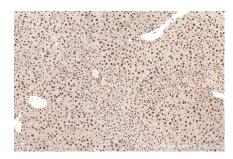
Immunohistochemical analysis of paraffinembedded human colon cancer tissue slide using KHC0929 (POLR2E/RPB5 IHC Kit).



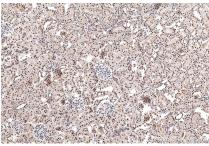
Immunohistochemical analysis of paraffinembedded human stomach cancer tissue slide using KHC0929 (POLR2E/RPB5 IHC Kit).



Immunohistochemical analysis of paraffinembedded mouse kidney tissue slide using KHC0929 (POLR2E/RPB5 IHC Kit).



Immunohistochemical analysis of paraffinembedded mouse liver tissue slide using KHC0929 (POLR2E/RPB5 IHC Kit).



Immunohistochemical analysis of paraffinembedded rat kidney tissue slide using KHC0929 (POLR2E/RPB5 IHC Kit).



Immunohistochemical analysis of paraffinembedded rat liver tissue slide using KHC0929 (POLR2E/RPB5 IHC Kit).