



IHCeasy ELAC2 Ready-To-Use IHC Kit

Catalog Number: KHC1107

General Information

Sample type: FFPE tissue Cited sample type: Reactivity: Human, Mouse, Rat Cited Reactivity: Assay type: Immunohistochemistry Primary antibody type: Rabbit Polyclonal

Secondary antibody type: Polymer-HRP-Goat anti-Rabbit

Kit Component

Antigen Retrieval Buffer 100 mL	50×
Washing Buffer 100 mL × 2	20×
Blocking Buffer 5 mL	RTU
Primary Antibody 5 mL	RTU
Secondary Antibody 5 mL	RTU
Chromogen Component A 0.2 mL	RTU
Chromogen Component B 4 mL	RTU
Signal Enhancer 5 mL	RTU
Counter Staining Reagent 5 mL	RTU
Mounting Media 5 mL	RTU
Control Slide 1 slide (Optional)	FFPE
Datasheet 1 Copy	
Manual 1 Copy	

Storage Instructions

All the reagents are stored at 2-8°C. The kit is stable for 6 months from the date of receipt.

Background

Putative prostate cancer susceptibility protein (ELAC2) is encoded by HPC2/ELAC2 gene. HPC2 is a potential prostate cancer predisposition gene playing a role in genetic susceptibility to prostate cancer.lt is a zinc phosphodiesterase, which displays some tRNA 3'-processing endonuclease activity and probably involved in tRNA maturation, by removing a 3'-trailer from precursor tRNA.Defects in ELAC2 may be a cause of susceptibility to prostate cancer (PC).

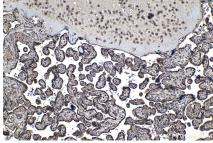
Synonyms

elaC homolog 2 (E. coli), ElaC homolog protein 2, ELAC2, ELC2, HPC2, Ribonuclease Z 2, RNase Z 2, tRNA 3 endonuclease 2, tRNase Z 2

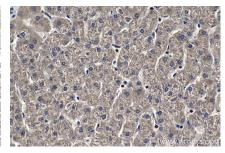
Selected Validation Data



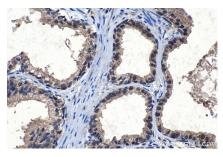
Immunohistochemical analysis of paraffinembedded human ovary tumor tissue slide using KHC1107 (ELAC2 IHC Kit).



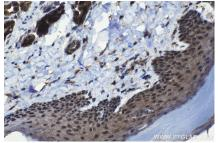
Immunohistochemical analysis of paraffinembedded human placenta tissue slide using KHC1107 (ELAC2 IHC Kit).



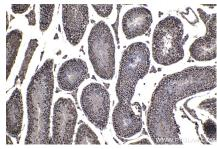
Immunohistochemical analysis of paraffinembedded human liver tissue slide using KHC1107 (ELAC2 IHC Kit).



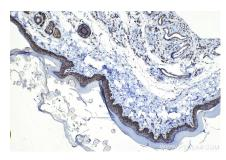
Immunohistochemical analysis of paraffinembedded human prostate cancer tissue slide using KHC1107 (ELAC2 IHC Kit).



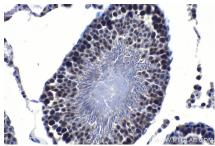
Immunohistochemical analysis of paraffinembedded mouse skin tissue slide using KHC1107 (ELAC2 IHC Kit).



Immunohistochemical analysis of paraffinembedded mouse testis tissue slide using KHC1107 (ELAC2 IHC Kit).



Immunohistochemical analysis of paraffinembedded rat skin tissue slide using KHC1107 (ELAC2 IHC Kit).



Immunohistochemical analysis of paraffinembedded rat testis tissue slide using KHC1107 (ELAC2 IHC Kit).