

#### For Research Use Only

# IHCeasy DNAJB1 Ready-To-Use IHC Kit

### Catalog Number: KHC1128

#### **General Information**

Sample type: FFPE tissue Cited sample type: Reactivity: Human, Mouse, Rat **Cited Reactivity:** 

Assay typ Immunohistochemistry Primary antibody type: Rabbit Polyclonal Secondary antibody type: Polymer-HRP-Goat anti-Rabbit

### **Kit Component**

Component	Size	Concentration
Antigen Retrieval Buffer	100 mL	50×
Washing Buffer	100 mL ×2	20×
Blocking Buffer	5 mL	RTU
Primary Antibody	5 mL	RTU
Secondary Antibody	5 mL	RTU
Chromogen Component A	0.2 mL	RTU
Chromogen Component B	4 mL	RTU
Signal Enhancer	5 mL	RTU
Counter Staining Reagent	5 mL	RTU
Mounting Media	5 mL	RTU
Control Slide	1 slide (Optional)	FFPE
Datasheet	1 Сору	
Manual	1 Сору	

## **Storage Instructions**

All the reagents are stored at 2-8°C. The kit is stable for 6 months from the date of receipt.

Background

DNAJB1 is a member of the heat shock 40 protein family and has been involved in a variety of cellular processes, including the proteasome pathway, endoplasmic reticulum stress and viral infection. DNAJB1-PRKACA gene fusions have been considered diagnostic for fibrolamellar hepatocellular carcinoma.

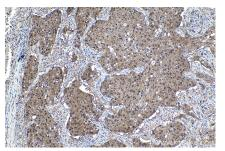
#### **Synonyms**

DnaJ protein homolog 1, DNAJ1, DNAJB1, hDj 1, Hdj1, Heat shock 40 kDa protein 1, Heat shock protein 40, Hsp40, HSPF1, Human DnaJ protein 1, Sis1

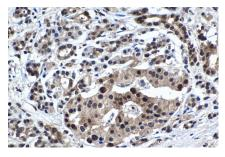
For technical support and original validation data for this product please contact: T: 1 (888) 4PTGLAB (1-888-478-4522) (toll E: proteintech@ptglab.com free in USA), or 1(312) 455-8498 (outside W: ptglab.com USA)

This product is exclusively available under Proteintech Group brand and is not available to purchase from any other manufacturer.

#### Selected Validation Data



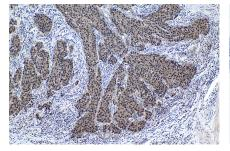




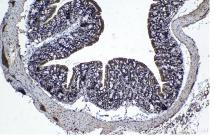
Immunohistochemical analysis of paraffinembedded human lung cancer tissue slide using KHC1128 (DNAJB1 IHC Kit).

Immunohistochemical analysis of paraffinembedded human ovary tumor tissue slide using KHC1128 (DNAJB1 IHC Kit).

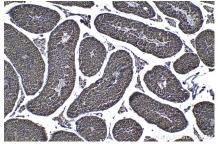
Immunohistochemical analysis of paraffinembedded human pancreas cancer tissue slide using KHC1128 (DNAJB1 IHC Kit).



Immunohistochemical analysis of paraffinembedded human stomach cancer tissue slide using KHC1128 (DNAJB1 IHC Kit).



Immunohistochemical analysis of paraffinembedded mouse colon tissue slide using KHC1128 (DNAJB1 IHC Kit).



Immunohistochemical analysis of paraffinembedded mouse testis tissue slide using KHC1128 (DNAJB1 IHC Kit).



Immunohistochemical analysis of paraffinembedded rat colon tissue slide using KHC1128 (DNAJB1 IHC Kit).