



IHCeasy PDK4 Ready-To-Use IHC Kit

Catalog Number: KHC1164

General Information

Sample type: FFPE tissue Cited sample type: Reactivity: Human, Mouse, Rat Cited Reactivity: Assay type: Immunohistochemistry Primary antibody type: Rabbit Polyclonal

Secondary antibody type: Polymer-HRP-Goat anti-Rabbit

Kit Component

Component	Size	Concentration
Antigen Retrieval Buffer	100 mL	50×
Washing Buffer	100 mL ×2	20×
Blocking Buffer	5 mL	RTU
Primary Antibody	5 mL	RTU
Secondary Antibody	5 mL	RTU
Chromogen Component A	0.2 mL	RTU
Chromogen Component B	4 mL	RTU
Signal Enhancer	5 mL	RTU
Counter Staining Reagent	5 mL	RTU
Mounting Media	5 mL	RTU
Control Slide	1 slide (Optional)	FFPE
Datasheet	1 Copy	
Manual	1 Copy	

Storage Instructions

All the reagents are stored at 2-8°C. The kit is stable for 6 months from the date of receipt.


Background

Pyruvate dehydrogenase kinase isoform4 (PDK4) is also named as PDHK4 and belongs to the PDK/BCKDK protein kinase family. It is upregulated by starvation in many tissues of the body during starvation. This causes inactivation of the pyruvate dehydrogenase complex which blocks pyruvate oxidation and conserves lactate and alanine for gluconeogenesis. Enhanced PDK4 expression may be caused by the increase in free fatty acids that occurs during starvation. Free fatty acids can activate peroxisome proliferator-activated receptor a (PPARa), and activation of PPARa can promote PDK4 expression.


Synonyms

PDK4

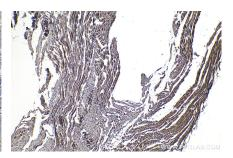
Selected Validation Data



Immunohistochemical analysis of paraffinembedded human lung cancer tissue slide using KHC1164 (PDK4 IHC Kit).



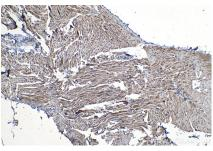
Immunohistochemical analysis of paraffinembedded human stomach cancer tissue slide using KHC1164 (PDK4 IHC Kit).



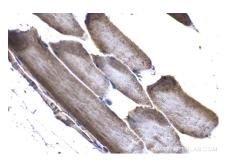
Immunohistochemical analysis of paraffinembedded mouse heart tissue slide using KHC1164 (PDK4 IHC Kit).



Immunohistochemical analysis of paraffinembedded mouse skeletal muscle tissue slide using KHC1164 (PDK4 IHC Kit).



Immunohistochemical analysis of paraffinembedded rat heart tissue slide using KHC1164 (PDK4 IHC Kit).



Immunohistochemical analysis of paraffinembedded rat skeletal muscle tissue slide using KHC1164 (PDK4 IHC Kit).