



# IHCeasy NUMBL Ready-To-Use IHC Kit

Catalog Number: KHC1269

General Information

Sample type: FFPE tissue Cited sample type: Reactivity: Human, Mouse, Rat Cited Reactivity: Assay type: Immunohistochemistry Primary antibody type: Rabbit Polyclonal

Secondary antibody type: Polymer-HRP-Goat anti-Rabbit

#### Kit Component

Component	Size	Concentration
Antigen Retrieval Buffer	100 mL	50×
Washing Buffer	100 mL ×2	20×
Blocking Buffer	5 mL	RTU
Primary Antibody	5 mL	RTU
Secondary Antibody	5 mL	RTU
Chromogen Component A	0.2 mL	RTU
Chromogen Component B	4 mL	RTU
Signal Enhancer	5 mL	RTU
Counter Staining Reagent	5 mL	RTU
Mounting Media	5 mL	RTU
Control Slide	1 slide (Optional)	FFPE
Datasheet	1 Copy	
Manual	1 Copy	

# Storage Instructions

All the reagents are stored at 2-8°C. The kit is stable for 6 months from the date of receipt.

## Background

Numbl (also known as numblike or Nbl), as a conserved homolog of Drosophila Numb, is specifically expressed in the brain. Numbl is a cytoplasm protein and has redundant functions in embryonic neurogenesis. It plays an important role in ependymal wall integrity and subventricular zone neuroblast survival. However, its expression and function in the central nervous system lesion are still unclear.

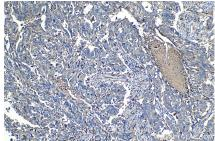
### **Synonyms**

CAG3A, CTG3a, NBL, numb homolog (Drosophila) like, Numb like protein, NUMB R, Numb related protein, NUMBL, NUMBLIKE, NUMBR, TNRC23

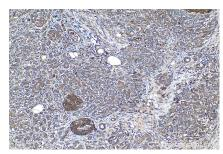
### **Selected Validation Data**



Immunohistochemical analysis of paraffinembedded human ovary tumor tissue slide using KHC1269 (NUMBL IHC Kit).



Immunohistochemical analysis of paraffinembedded human lung cancer tissue slide using KHC1269 (NUMBL IHC Kit).



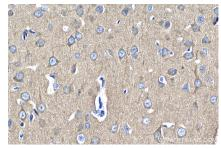
Immunohistochemical analysis of paraffinembedded human pancreas cancer tissue slide using KHC1269 (NUMBL IHC Kit).



Immunohistochemical analysis of paraffinembedded mouse brain tissue slide using KHC1269 (NUMBL IHC Kit).



Immunohistochemical analysis of paraffinembedded mouse cerebellum tissue slide using KHC1269 (NUMBL IHC Kit).



Immunohistochemical analysis of paraffinembedded rat brain tissue slide using KHC1269 (NUMBL IHC Kit).



Immunohistochemical analysis of paraffinembedded rat cerebellum tissue slide using KHC1269 (NUMBL IHC Kit).