



# IHCeasy CAPRIN1 Ready-To-Use IHC Kit

Catalog Number: KHC1395

**General Information** 

Sample type: FFPE tissue Cited sample type: Reactivity: Human, Mouse, Rat Cited Reactivity: Assay type: Immunohistochemistry Primary antibody type: Mouse Monoclonal

Secondary antibody type: Polymer-HRP-Goat anti-Mouse

#### Kit Component

Component	Size	Concentration
Antigen Retrieval Buffer	100 mL	50×
Washing Buffer	100 mL ×2	20×
Blocking Buffer	5 mL	RTU
Primary Antibody	5 mL	RTU
Secondary Antibody	5 mL	RTU
Chromogen Component A	0.2 mL	RTU
Chromogen Component B	4 mL	RTU
Signal Enhancer	5 mL	RTU
Counter Staining Reagent	5 mL	RTU
Mounting Media	5 mL	RTU
Control Slide	1 slide (Optional)	FFPE
Datasheet	1 Copy	
Manual	1 Copy	

### Storage Instructions

All the reagents are stored at 2-8°C. The kit is stable for 6 months from the date of receipt.

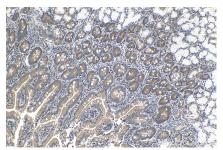
#### Background

CAPRIN1(Caprin-1) is a cytoplasmic phosphoprotein which may regulate the transport and translation of mRNAs of proteins involved in synaptic plasticity in neurons and cell proliferation and migration in multiple cell types. Its levels, except in the brain, are tightly correlated with cellular proliferation. Suppression of expression of human Caprin-1 resulted in slowing of the proliferation rate, which suggests its essential for normal cellular proliferation.

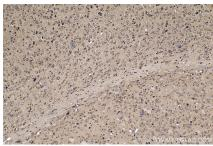
## Synonyms

 $caprin\ 1, CAPRIN\ 1, GPI\ anchored\ protein\ p\ 137, GPI\ p\ 137, GPIAP\ 1, GPIP\ 137, M\ 11S\ 1, p\ 137GPI, RNG\ 105$ 

#### Selected Validation Data



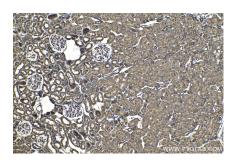
Immunohistochemical analysis of paraffinembedded human stomach cancer tissue slide using KHC1395 (CAPRIN1 IHC Kit).



Immunohistochemical analysis of paraffinembedded mouse brain tissue slide using KHC1395 (CAPRIN1 IHC Kit).



Immunohistochemical analysis of paraffinembedded rat brain tissue slide using KHC1395 (CAPRIN1 IHC Kit).



Immunohistochemical analysis of paraffinembedded rat kidney tissue slide using KHC1395 (CAPRIN1 IHC Kit).