



## IHCeasy SRSF1 Ready-To-Use IHC Kit

Catalog Number: KHC1396

**General Information** 

Sample type: FFPE tissue Cited sample type: Reactivity: Human, Mouse, Rat Cited Reactivity: Assay type: Immunohistochemistry Primary antibody type: Mouse Monoclonal Secondary antibody type: Polymer-HRP-Goat anti-Mouse

Kit Component

Component	Size	Concentration
Antigen Retrieval Buffer	100 mL	50×
Washing Buffer	100 mL ×2	20×
Blocking Buffer	5 mL	RTU
Primary Antibody	5 mL	RTU
Secondary Antibody	5 mL	RTU
Chromogen Component A	0.2 mL	RTU
Chromogen Component B	4 mL	RTU
Signal Enhancer	5 mL	RTU
Counter Staining Reagent	5 mL	RTU
Mounting Media	5 mL	RTU
Control Slide	1 slide (Optional)	FFPE
Datasheet	1 Copy	
Manual	1 Copy	

**Storage Instructions** 

All the reagents are stored at 2-8°C. The kit is stable for 6 months from the date of receipt.

Background

SFRS1, also named as ASF, SF2, SF2P33, SFRS1 and ASF-1, belongs to the splicing factor SR family. It plays a role in preventing exon skipping, ensuring the accuracy of splicing and regulating alternative splicing. SFRS1 interacts with other spliceosomal components, via the RS domains, to form a bridge between the 5'- and 3'-splice site binding components, U1 snRNP and U2AF. Isoform ASF-2 and isoform ASF-3 act as splicing repressors.

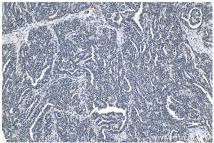
Synonyms

Alternative splicing factor 1, ASF, ASF 1, ASF/SF2, SF2, SF2p33, SFRS1, SRp30a, SRSF1

## **Selected Validation Data**



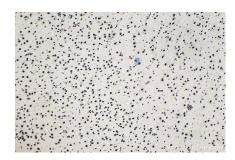
Immunohistochemical analysis of paraffinembedded mouse brain tissue slide using KHC1396 (SRSF1 IHC Kit).



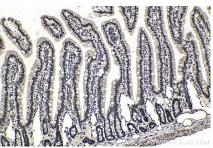
Immunohistochemical analysis of paraffinembedded human ovary tumor tissue slide using KHC1396 (SRSF1 IHC Kit).



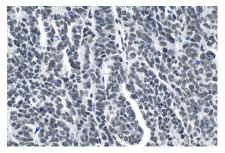
Immunohistochemical analysis of paraffinembedded mouse small intestine tissue slide using KHC1396 (SRSF1 IHC Kit).



Immunohistochemical analysis of paraffinembedded rat brain tissue slide using KHC1396 (SRSF1 IHC Kit).



Immunohistochemical analysis of paraffinembedded rat small intestine tissue slide using KHC1396 (SRSF1 IHC Kit).



Immunohistochemical analysis of paraffinembedded human ovary tumor tissue slide using KHC1396 (SRSF1 IHC Kit).