



## IHCeasy C19orf2 Ready-To-Use IHC Kit

Catalog Number: KHC1480

General Information

Sample type: FFPE tissue Cited sample type: Reactivity: Human, Mouse, Rat Cited Reactivity: Assay type: Immunohistochemistry Primary antibody type: Rabbit Polyclonal

Secondary antibody type: Polymer-HRP-Goat anti-Rabbit

## Kit Component

Component	Size	Concentration
Antigen Retrieval Buffer	100 mL	50×
Washing Buffer	100 mL ×2	20×
Blocking Buffer	5 mL	RTU
Primary Antibody	5 mL	RTU
Secondary Antibody	5 mL	RTU
Chromogen Component A	0.2 mL	RTU
Chromogen Component B	4 mL	RTU
Signal Enhancer	5 mL	RTU
Counter Staining Reagent	5 mL	RTU
Mounting Media	5 mL	RTU
Control Slide	1 slide (Optional)	FFPE
Datasheet	1 Copy	
Manual	1 Copy	

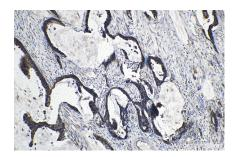
**Storage Instructions** 

All the reagents are stored at 2-8°C. The kit is stable for 6 months from the date of receipt.

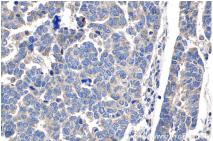
Synonyms

C19orf2, NNX3, PPP1R19, Protein NNX3, RMP, RPB5 mediating protein, URI

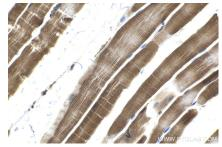
## **Selected Validation Data**



Immunohistochemical analysis of paraffinembedded human urothelial carcinoma tissue slide using KHC1480 (C19orf2 IHC Kit).




Immunohistochemical analysis of paraffinembedded human ovary tumor tissue slide using KHC1480 (C19orf2 IHC Kit).



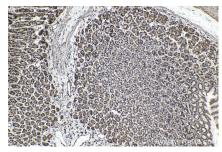
Immunohistochemical analysis of paraffinembedded mouse skeletal muscle tissue slide using KHC1480 (C19orf2 IHC Kit).



Immunohistochemical analysis of paraffinembedded mouse stomach tissue slide using KHC1480 (C19orf2 IHC Kit).



Immunohistochemical analysis of paraffinembedded rat skeletal muscle tissue slide using KHC1480 (C19orf2 IHC Kit).



Immunohistochemical analysis of paraffinembedded rat stomach tissue slide using KHC1480 (C19orf2 IHC Kit).