



IHCeasy BAG3 Ready-To-Use IHC Kit

Catalog Number: KHC1500

General Information

Sample type: FFPE tissue Cited sample type: Reactivity: Human, Mouse, Rat Cited Reactivity: Assay type: Immunohistochemistry Primary antibody type: Rabbit Polyclonal

Secondary antibody type: Polymer-HRP-Goat anti-Rabbit

Kit Component

Component	Size	Concentration
Antigen Retrieval Buffer	100 mL	50×
Washing Buffer	100 mL ×2	20×
Blocking Buffer	5 mL	RTU
Primary Antibody	5 mL	RTU
Secondary Antibody	5 mL	RTU
Chromogen Component A	0.2 mL	RTU
Chromogen Component B	4 mL	RTU
Signal Enhancer	5 mL	RTU
Counter Staining Reagent	5 mL	RTU
Mounting Media	5 mL	RTU
Control Slide	1 slide (Optional)	FFPE
Datasheet	1 Copy	
Manual	1 Copy	

Storage Instructions

All the reagents are stored at 2-8°C. The kit is stable for 6 months from the date of receipt.

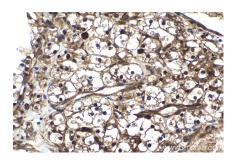
Background

BAG3 (Bcl2-associated athanogene 3) belongs to the BAG protein family, the co-chaperone that binds to Hsc70/Hsp70 through the BAG domain and modulates their activity in polypeptide folding. BAG3 contains also a WW domain and a proline-rich (PXXP) repeat, that mediate binding to partners different from Hsp70. Through interacting with different molecular partner, BAG3 influences several cell processes, such as apoptosis, autophagy and cell motility. BAG3 protein has been reported to sustain cell survival, resistance to therapy, and/or motility and metastatization in several tumor types, thus being identified as a potential target for anticancer therapies. In addition, defects in BAG3 are the cause of some myopathy.

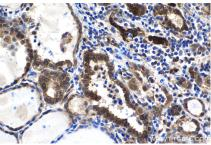
Synonyms

BAG 3, BAG3, BIS, CAIR 1, Docking protein CAIR 1


Selected Validation Data



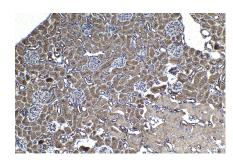
Immunohistochemical analysis of paraffinembedded human renal cell carcinoma tissue slide using KHC1500 (BAG3 IHC Kit).



Immunohistochemical analysis of paraffinembedded human thyroid cancer tissue slide using KHC1500 (BAG3 IHC Kit).



Immunohistochemical analysis of paraffinembedded mouse kidney tissue slide using KHC1500 (BAG3 IHC Kit).



Immunohistochemical analysis of paraffinembedded rat kidney tissue slide using KHC1500 (BAG3 IHC Kit).



Immunohistochemical analysis of paraffinembedded rat brain tissue slide using KHC1500 (BAG3 IHC Kit).